

LOBBY FEATURING MULTIPLE COMPOUNDS

sixinch[®]




Elements

Inspired by the Periodic Table, Elements is a modular seating and work solution designed for multiple configurations. Elements creates a fun representation of versatility in usage. Perfect for any environment.

Like chemistry, unique compounds are formed with the combination of Elements.


Hightlights

Elements offers four key features:



Power

Qi and USB Power integration



Surface Durable Solid Surface Tops for All Tables

Pv	

Privacy Screening Options for Visual Seperation



Modularity

Create the Optimal Arrangement

General Information



Materials

Seating Structure: Foam wrapped, upholstered wood frame Wood base with glides

Table Structure: Solid surface table top Powder coated metal base

Screen Structure: Upholstered screen Powder coated metal base



Options Seating: Quilted blanket accent Table: Byrne Electric Qi and USB charger Ganging, Tethering: Yes



Environment Suitable for any indoor environment

Graded-In Fabric Partners

Anzea Camira Carnegie C.F. Stinson EnviroLeather Momentum Pallas Textiles Ultrafabrics Unika Vaev

visit sixinchusa.com/graded-in-fabrics for more information

Mayer

Gabriel

KB Contract

Maharam



visit sixinchusa.com/video-library to see more

Color / Finish

Solid Surface Table Top



Table Legs & Base / Divider Legs & Base



Quilting Patterns

Blanket Option Patterns



Cinch



Diamond

Diamond 2



Diamond Wave

Hourglass



Hex

Wave



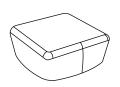


Circle

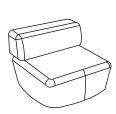


Diamond Point

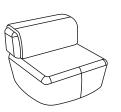
Dimensions



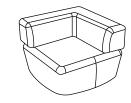
Ottoman **W** 37.0 × **D** 37.0 × **H** 15.0 **SH** 15.0 WT 30.0lbs



Standard Seat W 37.0 × **D** 37.0 × **H** 28.0 **SD** 24.0 × **SH** 15.0 **WT** 57.0lbs



Standard Seat w/Blanket **W** 37.0 × **D** 37.0 × **H** 28.0 **SD** 24.0 x **SH** 15.0 WT 57.0lbs



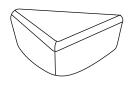
Corner **W** 37.0 × **D** 37.0 × **H** 28.0 **SD** 24.0 x **SH** 15.0 WT 69.0lbs



Arm **W** 13.0 × **D** 37.0 × **H** 25.0 WT 35.0lbs



45 Corner **W** 44.0 × **D** 37.0 × **H** 15.0 **SH** 15.0 **WT** 30.0lbs



90 Corner

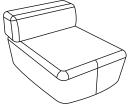
SH 15.0

WT 25.0lbs

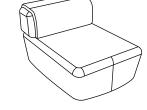


W 47.0 × **D** 27.5 × **H** 15.0

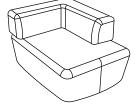
Chaise Ottoman **W** 37.0 × **D** 51.0 × **H** 15.0 **SH** 15.0 WT 37.0lbs



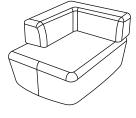
Chaise **W** 37.0 × **D** 51.0 × **H** 28.0 **SD** 37.0 × **SH** 15.0 WT 60.0lbs



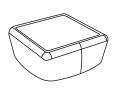
Chaise w/Blanket **W** 37.0 × **D** 51.0 × **H** 28.0 **SD** 37.0 × **SH** 15.0 WT 60.0lbs



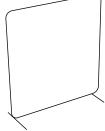
Chaise Corner Left W 37.0 × **D** 51.0 × **H** 28.0 **SD** 37.0 × **SH** 15.0 WT 81.0lbs



Chaise Corner Right W 37.0 × **D** 51.0 × **H** 28.0 **SD** 37.0 × **SH** 15.0 WT 81.0lbs



Ottoman Table W 37.0 × **D** 37.0 × **H** 15.0 **SH** 15.0 WT 60.0lbs



Divider **W** 37.0 × **H** 42.5 WT 20.0lbs



Side Table **W** 24.0 × **D** 18.0 × **H** 19.75 WT 53.0lbs

Pull-Up Table **W** 18.0 × **D** 9.0 × **H** 21.75


WT 20.0lbs



Coffee Table W 41.5.0 × **D** 29.5 × **H** 15.5 **WT** 155lbs

Sofa (Tall) Table **W** 72.0 × **D** 12.0 × **H** 30.0 WT 105.0lbs





Arm

45 Corner

90 Corner

Chaise Ottoman











Chaise



Divider

Side Table



Pull-Up Table

Coffee Table

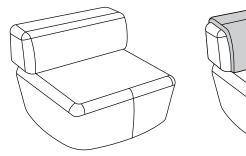
Tall Table

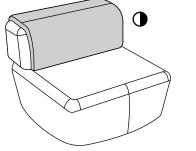
All images shown can be found online at **sixinchusa.com**

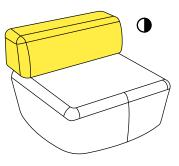
Chaise Corner (Left or Right)

Ottoman Table

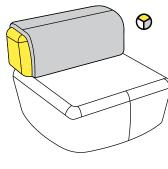
Fabric Zoning







Seat (A) + Back (B)



Seat (A) + Back (B) + Blanket (C)

Solid

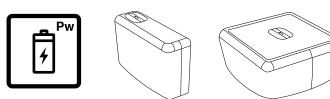
Solid + Blanket (C)

Power Option



Byrne HQ[™]

ByrneHQ[™] is a place where all of your technology can come together to recharge however you connect. There's USB access for your tablet, power for your laptop, even wireless - simply set any Qi-friendly device on the surface, and you're charging.

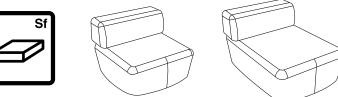


Power may be added to the Arm, Cushion Table or Tall Table.

Quilted Blanket Accent









The quilted blanket can only be ordered with a standard or chase unit. Hidden snaps allow the blanket to be added at a later date should you choose.




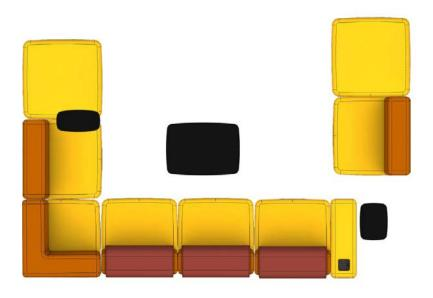



Compound Configuration Examples


Element's key feature is the ability to create a modular seating arrangement that suits any indoor environment. Form your Compound utilizing seating, tables and power integration. Sample configurations are shown, proving just how versatile Elements can be.











Service / Warranty

Servicing

Damaged components in need of replacement require an image of the damaged part and a reference to your order number. Please email this information to **support@sixinch.us** and we will be happy to provide replacement options.

* Visit **sixinchusa.com/warranty** for details on service and warranty terms and conditions.

Upholstery Warranty

SIXINCH warrants that upholstery applications shall be free from defects in materials and workmanship for a period of five (5) years from the date of purchase. Softening of foam will occur through normal use and is not a manufacturing defect.



Quote

Online

Visit **sixinchusa.com**, create an account and submit your quote. A customer service representative will be in touch to guide you through the purchasing process or put you in touch with your regional rep.

Brand Promise

Phone / Email

Call **855-577-2417** or email **support@sixinch.us**. Your regional rep contact information can also be found at **sixinchusa.com/connect**.

We offer our customers endless creativity, backed by generations of industry experience. We deliver through quality, creativity and flexibility. We're here to help you create, entertain and work (a little). For more information visit **sixinchusa.com** or call us at **855-577-2417**.



SIXINCH® North America 901 East Madison Street, Goshen, IN 46528 855-577-2417 support@sixinch.us