



sixinch

WE ALL HAVE CREATIVITY IN THE
"SPACE BETWEEN OUR EARS,"
A SPACE 150MM WIDE
OR TO PUT IT MORE ILLUSTRATIVE—
A GOOD SIX INCHES.

BELGIUM STABLISHED 2003









IN CONTENTS

Brand	11
Mission	13
DNA	15
Roots	
Designers	19
FlexPlus™	21
Upholstery	25
Collaboration	29
Product Lifecycle	31
Custom	33
Wrapz	37

Guest Chairs	41
Basic	43
Link	45
Louis 1 Arm	47
Louis 1 Armless	49
Louis 1B Arm	51
Nuke Arm	53
Nuke Armless	55
Scoop	57
Tauko	59

Lounge Seating	61
ALMG	63
Bench Sofa 1	
Circle Lounge	
Cliffy 1000	69
Cubik	
Diamond Seat	
GLO	75
Gnarly High Back	
Gnarly Low Back	79
Louis II Armchair	81
Lounge S	83
Rocky Chair	
Rocky Plush	87
\$1.0,1	89
S1 Elephant 0,1	91
Scoop Lounge	93
Sole	95
Tubular	97

Ottomans	101
Axis	103
Cubik Ottoman	105
Gnarly Ottoman	107
Sattel	109
Trinity 3	113
Trinity 3 Jr.	115
Twist Ottoman	117

Pouts	119
	121
Bench 1	
Block 1	127
Bubble	129
Diamond Pouf	
Eggy	133
Fidget	135
H Pouf	137
Hex Arrow	139
Hex Pouf	
Peanut	143
Puzzle	145
Roblock 1	147
Steen Pouf	151
Tapa Pouf	153
Tapa Square Pouf	155
	157
Twist Pouf 1,2	159







Wrapz	300
Wrapz Bubble	302
Wrapz Block 1	306
Wrapz Block 2	308
Wrapz Cat & Dog	310
Wrapz Gnarly	312
Wrapz Cushion	314
Acoustic /	
Screens	316
Bothy	318
CIO	320
Echo	322
	324
Forest	326
Staxx	328
TC	330
Accessories	332
Ganging, Tethering & Weights	334
Cush'n	336
Elevate Planter	338
Sprout Hanger	340
Colors	342
Quilting Patterns	344
Thread Color	346
Textiles	348
Materials & Care	350













Link 45



Louis 1 Arm



Louis 1 Armless 49



Louis 1B Arm 51



Nuke Arm 53



Nuke Armless

Bench Sofa 1



Scoop



Tauko 59





ALMG 63



Diamond Seat GLO 75



Circle Lounge





Gnarly High Back



Cliffy 1000



Gnarly Low Back 79



Cubik 71



Louis II Armchair

Lounge



Lounge S 83



Rocky Chair



Rocky Plush 87



SI 89



S1 Elephant 91



Scoop Lounge 93



Sole 95



Tubular 97



Twist Lounge

Sattel





Axis 103



Cubik Ottoman 105



Gnarly Ottoman 107





Trinity 3 113



Trinity 3 Jr. 115



Twist Ottoman 117















Bench 1 125

Block 1 127

Bubble 129

Diamond Pouf 131









Fidget 135 Eggy 133

H Pouf 137

Hex Arrow 139

Hex Pouf 141



Peanut 143



Puzzle 145



Roblock 1 147



Sattel 149



Steen Pouf 151



Tapa Pouf Tapa Square Pouf 153 155



Trinity 4 157



Twist Pouf 1 159



Twist Pouf 2 159

Sofas



Bench Sofa 2 163



Cliffy 2000 165



Cliffy 4000 167



Cliffy 6000 169



Cubik Settee 173





S1 2,3,4

185



Diamond Seat 2,3 177



Louis II Loveseat



Louis III Sofa **River Must Flow** 183







S1 Elephant 2,4 187

Steen Sofa 189

Twist Settee 191

Benches

Arrows 1-5

195



Bench 2-6 197

207



Block 2 199



Cliffy 360 201



Cliffy Pouf 203



Cubik Bench 56,80 205



Diamond Pouf 3 209



Letters



Roblock 2-6 211



Rock Element 1-6 213



Sattel Bank 215



Sattel Wagen 217



Split 219



Steen Table 221



Twist Bench 1 223



Twist Bench 2 223



Twist Braid 225

Modular Lounge



Beast 229



Elements 233



Elevate 237



Island 243

Trinity Plush



LVL (Levels) 245



Tapa 247



Tapa Square 251



Trinity 253



Trinity Jr. 259





Barstool 263



Link Barstool 265



Louis Barstool 267



Scoop Barstool 269



Tauko 271



275

Juke 285



ALMG Table



Boz 277



Bubble Topper





Elevate 283



Lily 287



LVL Topper



Elements

281

Mimmo Collection



Plain Collection



Tauko Collection 295



Twiggy 297























Acoustic / Screens











Elements 324



Forest 326



Staxx 328

Bothy

318



TC 330

CIO 320





Ganging, Tethering & Weights 334



Cush'n 336



Elevate Planter 338



Sprout Hanger 340







IMISSION

We build iconic environments that are distinctly original. Our team of designers and engineers are detailed to a fault. We have the ability to not only dream, but also "do". Every piece that bears the SIXINCH label is held to the highest standards in the industry.

BRAND PROMISE -

BORN TO COLLABORATE

We offer our customers endless creativity, backed by generations of industry experience. We deliver through quality, creativity and flexibility. We're here to help you create, entertain and work (a little).

BOUND BY FURNITURE



INTEGRATING ART, CULTURE & FURNITURE

If you're looking for a furniture brand that can perform across industries you've found it. SIXINCH offers coated, upholstered and rotomolded furniture that screams "look at me". Our museumesque modular landscape pieces will take your breath away. Wanna get creative? Our unique Wrapz program allows you to print your artwork on our bubbles and chairs as an act of brand expression.

We've been one of the only successful foam coating furniture companies in the world. As we've grown, we've continued to expand our portfolio of upholstered products. With over 30 years in the industry, we know what it takes to do upholstery right. In fact, we challenge you to find better. Our furniture creates a culture of togetherness by evoking emotion. It's more than just a place to sit, it's the experience.





ROOTS

Founded in Belium in 2003, SIXINCH was born through a passion for innovative materials and progressive design.

In 2013, SIXINCH Belgium partnered with Wieland Designs, a well-respected company in the furniture industry, and expanded the footprint for one of the most talked about furniture brands in the world. The name SIXINCH comes from the space between our ears, a mere 150 mm wide, or six inches. Within that space your creativity is endless.



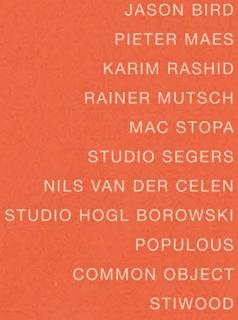








A GLOBAL GROUP OF DESIGNERS THAT CREATE EXPERIENCES THROUGH FURNITURE.





SATTEL

SIXINCH DESIGN EU SIXINCH USA

PRODUCT DESIGN³

ALBA-ORLANDINI




III FLEXPLUS™

+++

FlexPlus[™] coating provides options beyond traditional upholstery and is the brand's key differentiator.

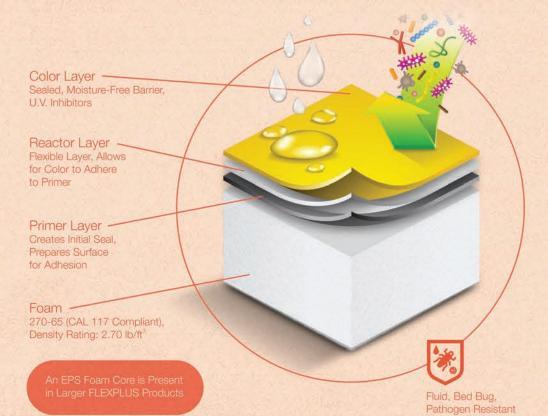
FlexPlus is made up of three layers; polyurethane primer, polyurethane reactor (A/B), and color coat. The end product is rated for high-traffic areas and is 100% waterproof – use it indoor or outdoor!





HANATOMY

100% Polyurethane & Foam Construction











UPHOLSTERY


With more than 30 years in the industry, we know what it takes to do upholstery right. We challenge you to find someone better in contract furniture.

Extensively trained and highly-skilled, our thread artisans pour unparalleled craftsmanship and love into each product we produce. Working with your own fabric? No problem, we specialize in material flexibility. Choose your path and let us assist you as a creative and manufacturing partner.











QUALITY UPHOLSTERED GOODS

SINCE 2003



















Development

SIXINCH products are designed with materials that are able to be reused or recycled. We use specific foam for all products, along with developing EPS core foam to reduce the amount of open cell foam needed. Our fabric options are plentiful and durable, with several graded-in. We are also COM friendly. We powder coat most of our metal and offer an array of standard colors.

Virgin Materials

Foam is sourced locally using suppliers that meet the highest environmental standards of production. Cut in-house, foam waste is minimized with left over material used in other product as filler.

(Production)

Most products are coated and/or assembled by hand, reducing the requirement of power to run machinery. Fabric patterns are laid out by our 2D Engineers to be as efficient as possible. We have invested in accurate cutting machinery to further reduce opportunities of error leading to waste. All manufacturing facilities have a recycling program in place for any excess material.

:::::::::::: *



Transportation & Packaging

Products are primarily shipped directly from manufacturing site to end user, reducing miles traveled and carbon footprint. Packaging is flat packed or has been custom tailored to fit each product precisely, minimizing any extra cardboard and or plastic material.

Field Use

Simple cleaners are used to clean SIXINCH products. Power isn't necessary to operate and use most items in our portfolio. For those with built-in power, we only use highly-efficient UL certified products. Our power suppliers are some of the best in the industry.

(Retired Product)

SIXINCH products have an extensive lifecycle. Eventually, a product may be deemed no longer desired for a variety of reasons. In this case, it may be sent back to SIXINCH USA to be recycled. We grind old foam product to be used as filler, and have a recycling program for metal and wood materials.

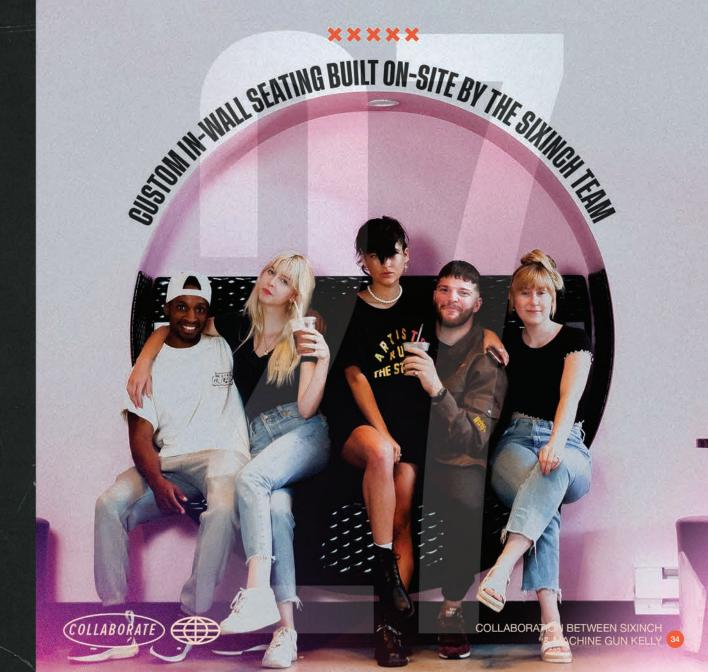
SUSTAINABILITY IS IMPORTANT TO US.

We are dedicated to moving forward with solutions that will require more recycled product material content. We have expanded internal capabilities to meet industry demands. New techniques using recycled materials and coatings are constantly in development at SIXINCH. We are exploring methods to make our products better.

Custom

FURNITURE & ENVIRONMENTS

Custom furniture is a touchy topic for most in the industry, not us. With our FlexPlus™ coated foam and custom upholstery capabilities, we offer the ability to design custom seating and benching to fit most spaces. We've created everything from small stadium seat pads to fully padded rooms. If you have a need, we'll work with you to come up with a solution that works best for your budget and space.

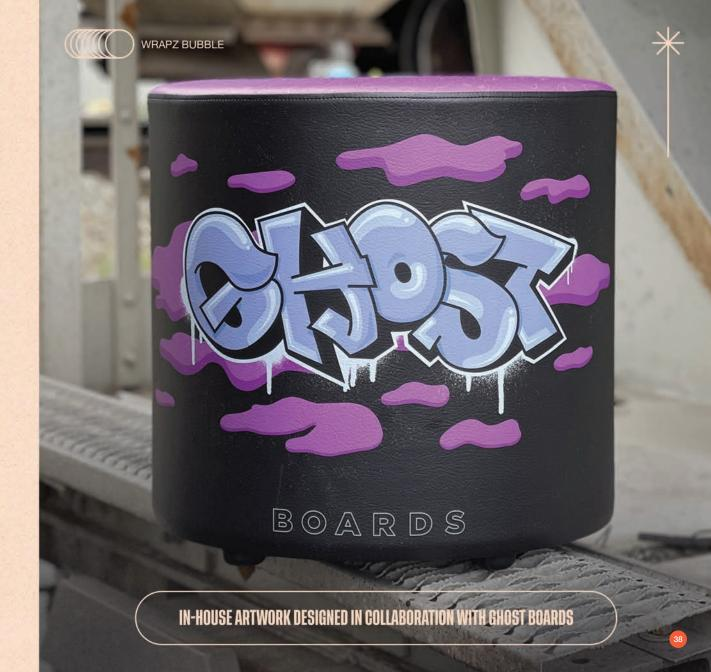






IT'S SIMPLE, WE APPLY YOUR BRAND VISUALS TO CONTRACT GRADE FURNITURE.






+++



AARON DRAPLIN





CUSHION BUBBLE DOG BLOCK 1 CAT BLOCK 2



and corporate branding.

program for the following: Block, Block 2, Bubble, Cushion and

BASIC	43
LINK	45
LOUIS 1 ARM	47
LOUIS 1 ARMLESS	49
LOUIS 1B ARM 🔧	51
NUKE ARM	53
NUKE ARMLESS	55
SCOOP	57
TAUKO	59











PRODUCT MATERIAL

Laminated Wood Shell, Upholstered Cover Metal Legs

ABOUT **BASIC**

The Basic chair lends itself to easy specification. The chair features a formed beech shell, (2) standard base styles, optional arms, and stacking capabilities. Go from Basic to extraordinary by adding upholstery. This chair is what you need for your next project.

PRODUCT **DIMENSIONS**



BASIC

W 17.5 × **D** 20.0 × **H** 36.0 **SD** 18.0 × **SH** 18.0



Import Only



Quilting Options

Guest Chairs





ABOUT **LINK**

Link's overall features and extremely competitive price point are the highlights for so many specifiers. The seamless polyurethane shell is available in (4) designer-friendly colors and (6) standard base options. Link offers stacking, ganging, an optional seat pad that features COM capabilities and a uniquely integrated handle for easy mobility.

PRODUCT **DIMENSIONS**



LINK

W 18.5 x **D** 18.5 x **H** 30.5 **SD** 18.0 x **SH** 18.0





ABOUT **Louis I arm**

Louis I is a contemporary twist on a classic piece that has been around for centuries. A once regular arm chair becomes a standout element in any room. From head to toe, the hand-carved Louis is specially coated with a proprietary formula – choose from one of our 30 standard colors, or customize with your own.

PRODUCT **DIMENSIONS**



LOUIS I ARM

W 23.5 x **D** 19.5 x **H** 37.0 **SH** 20.0











ABOUT **LOUIS I ARMLESS**

The Louis Armless features a detailed classic look juxtaposed by a stylized modern feel. Often the statement piece in the room, the detail of the Louis is unmatched. Each hand-crafted piece is coated in FlexPlus giving it a matte finish in one of our 30 standard colors, or bring your own.


PRODUCT **DIMENSIONS**



LOUIS I ARMLESS

W 19.0 x **D** 18.5 x **H** 37.0 **SH** 20.0











ABOUT **Louis ib**

Go larger with the Louis IB. A throne fit for a queen that makes a bolt statement in any room. The Italian hand-carved Louis is specially coated with FlexPlus – choose from one of our 30 standard colors, or customize with your own. The Louis IB is flexible, seamless and hygienic.

PRODUCT **DIMENSIONS**



LOUIS IB

W 26.0 × **D** 29.0 × **H** 43.5 **SH** 16.5





ARM

Guest Chairs





ABOUT NUKE ARM

Nuke looks both young and casual, and is also comfortable to sit on. The chair, made of high-quality plastic, is stocked in White (snowball) and Grey (Roccia) but also available in a number of lively colors (MOQ and longer lead times, call for details). Nuke is manufactured in a single piece and comes without any screws or metal mountings.

PRODUCT **DIMENSIONS**



NUKE ARM

W 24.0 x D 20.0 x H 32.0 SD 16.0 x SH 18.0



Import Only



Outdoor Ready



100% Recycled Option





PRODUCT MATERIAL

PP Monoblock with UV Protection Molded Plastic Upholstered Pad

ABOUT NUKE ARMLESS

You'll be charmed by this small chair featuring a sleek Italian design that combines comfort, flexibility and style to perfection! Durable and stackable, the Nuke plastic indoor/outdoor chair can be easily moved between spaces whether it's an outdoor terrace, a conference room, a cafeteria or a waiting room.

PRODUCT **DIMENSIONS**



NUKE ARMLESS

W 18.0 x **D** 20.0 x **H** 32.0 **SD** 16.0 x **SH** 18.0



Import Only



Outdoor Ready



100% Recycled Option





PRODUCT MATERIAL

Molded Plywood Shell & Foam Metal & Wood Base

ABOUT **SCOOP**

Sculpted for contemporary style, molded with casual comfort. The Scoop family was designed to embrace the user while offering proper support and flexibility. Scoop is available in (2) sizes; Scoop, Scoop Lounge and comes with a variety of base options. The rotating bases allow for different levels of privacy or scenery which adds an additional layer of usability and focus for users.

PRODUCT **DIMENSIONS**



SCOOP

W 21.0 × **D** 22.0 × **H** 32.0 **SD** 17.0 × **SH** 17.0





ABOUT TAUKO

Tauko is a hardworking guest chair designed by Mac Stopa. Inspired by many designs from the 1950s and 1960s, this seat brings a mid-century modern twist to the room. Curated from high-quality wood and an upholstered or smooth shell base; it comes in an array of colors to ensure a fit for any design palette.

PRODUCT **DIMENSIONS**



TAUKO

W 18.0 x D 22.0 x H 32.0 SD 18.0 x SH 17.5



ALMG	63	LOUNGE S	83
BENCH SOFA 1	65	ROCKY CHAIR	85
CIRCLE LOUNGE	67	ROCKY PLUSH	87
CLIFFY 1000	69	S1	89
CUBIK	71	S1 ELEPHANT	91
DIAMOND SEAT	73	SCOOP LOUNGE	93
GLO	75	SOLE	95
GNARLY HIGH BACK	77 '	TUBULAR	97
GNARLY LOW BACK	79	TWIST LOUNGE	99
LOUIS II ARMCHAIR	81		







ABOUT **ALMG**

Designed by Pieter Maes, the lounge chair name evolved from Al-Mg³ – the thinnest aluminium alloy available to manufacture the chair. This seat brings an element of origami to life. The shell is made of Al-Mg3 alloy and the base is a powder coated steel.

PRODUCT **DIMENSIONS**



ALMG W 27.0 × **D** 28.0 × **H** 28.0 **SD** 17.5 × **SH** 11.0



ABOUT BENCH SOFA 1

The Bench Sofa is bound to spice up any space - indoors or out. The Bench Sofa is a relative of SIXINCH's Bench Family. The Bench Family sits perfectly in waiting rooms, lobbies or sports complexes. You can go custom or get the Bench Sofa in one of 30 standard FlexPlus colors.

PRODUCT **DIMENSIONS**



BENCH SOFA 1

W 39.0 × **D** 41.0 × **H** 27.5 **SD** 24.5 × **SH** 15.0



Outdoor Ready

GIRGLE LOUNGE

Lounge Seating





ABOUT CIRCLE LOUNGE

The round shaped lounge chair is a superb place for a nap beside the pool or to sip a drink at a lounge. The soft coated foam provides a comfortable spot to sunbathe or work in the cozy shape. Customize the Circle Lounge to meet the vibe of the space with bright colors or subtle shades.

PRODUCT **DIMENSIONS**



CIRCLE LOUNGE

W $49.5 \times$ **D** $49.5 \times$ **H** 24.0



Outdoor Ready



FlexPlus™







ABOUT **CLIFFY 1000**

Part of the famous Cliffy collection, the Cliffy 1000 has a seat back for even more support. The surprisingly comfortable raised dimensions of the lounge chair bring a unique element to any commercial space.

PRODUCT **DIMENSIONS**



CLIFFY 1000

W 43.0 x **D** 37.5 x **H** 28.0 **SD** 22.5 x **SH** 17.0









ABOUT **CUBIK**

The Cubik Lounge Chair blends SIXINCH's signature flair for designing playful sculpture-like furniture that isn't just fun to look at, but also comfortable to use. Relax in the plush seat with support from the defined square shape of the armrests. Built with high quality foam wrapped around a wood frame and upholstered with professional techniques.

PRODUCT **DIMENSIONS**



CUBIK

W 32.0 x D 29.5 x H 29.5 SD 20.5 x SH 17.5

PRODUCT MATERIAL

Foam Wrapped, Upholstered Wood Frame Wood or Powder Coated Metal Legs



Power Options



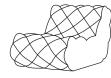
Quilting Options



ABOUT DIAMOND SEAT

The glitz and glamour of the stone, meets a sophisticated, modern seat. The Diamond Seat features a raised dimension of diamond shapes on this surprisingly comfortable lounge chair.

PRODUCT **DIMENSIONS**



DIAMOND SEAT

W 27.0 x D 43.5 x H 27.0 SD 27.5 x SH 14.0













ABOUT **GLO**

Picture yourself lounging in this soft, yet structured lounge chair. Named after the 1980's favorite Glo Worm doll, the Glo will brighten up any space! With multiple base options and plush seating, Glo can be easily specified in most environments.

PRODUCT **DIMENSIONS**




GLO

W 23.5 × **D** 29.0 × **H** 33.0 **SH** 15.5



Import Only





ABOUT **GNARLY**

Gnarly brings a twist to the traditional wing-backed chair. Structurally wrapped with clean upholstery techniques, the inner treatment features a comfortable tufted pillow-like insert. Utilize the high-back for spaces needing a little privacy. Gnarly features a return to center base.

PRODUCT **DIMENSIONS**



GNARLY W 34.0 × **D** 31.0 × **H** 48.0 **SD** 21.0 × **SH** 20.0



ABOUT GNARLY

Gnarly brings a twist to the traditional wing-backed chair. Structurally wrapped with clean upholstery techniques, the inner treatment features a comfortable tufted pillow-like insert. Part of the SIXINCH WRAPZ collection, customize the back of the chair with your own gnarly design printed on vinyl or fabric.

PRODUCT **DIMENSIONS**




GNARLY

W 34.0 x **D** 31.0 x **H** 48.0 SD 21.0 x SH 20.0

Program Ready







ABOUT **LOUIS II ARMCHAIR**

The Louis II Armchair, designed by SIXINCH, draws inspiration from the classic Louis XV style. The sophistication from the design fully encompasses the older persona. The Louis is crafted in Italy and Feel like a king (or queen) with this bold throne in the office, hospitality, residential or commercial spaces

PRODUCT **DIMENSIONS**



LOUIS II ARMCHAIR

W 27.0 × **D** 43.5 × **H** 27.0 **SD** 27.5 × **SH** 14.0



Import Only





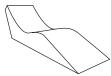




ABOUT **LOUNGE S**

Relax and unwind in the sleek Lounge S chair. Ultimate comfort is achieved through the curved design resembling the bend of the human body. The Lounge S chaise isn't afraid to get wet or be exposed to sunlight all day long. Tested for extreme temperatures, the Lounge S can withstand the coldest winter and hottest summer making it a great lounge chair for poolside seating.

PRODUCT **DIMENSIONS**



LOUNGE S

W 76.5 x **D** 22.0 x **H** 24.5 SD 15.0 x SH 15.0









ABOUT ROCKY CHAIR

Designer Rainer Mutsch, inspired by the Austrian Alps, created the Rocky Chair. The Rocky Chair is the result of Mutsch's determination to design a comfortable inviting seat featuring crystalline edges. Made of 100% recycled PE, the rotomolded Rocky is a bold lounge chair for pool decks, educational spaces or even the office.

PRODUCT **DIMENSIONS**



ROCKY CHAIR

W 38.5 x **D** 41.0 x **H** 25.5 **SD** 19.0 x **SH** 15.0



Light Option





ROCKY PLUSH





ABOUT **ROCKY PLUSH**

Designer Rainer Mutsch, inspired by the Austrian Alps, created the Rocky Chair. The Rocky Chair is the result of Mutsch's determination to design a comfortable inviting seatfeaturing crystalline edges. Elevate the design of the original Rocky Chair by going with upholstery. It adds an extra layer of comfort and can be specified in COM or a number of graded materials.

PRODUCT **DIMENSIONS**



ROCKY PLUSH

W 38.5 \times **D** 41.0 \times **H** 25.5 **SD** 19.0 x **SH** 15.0



ABOUT **S1**

Classified as comfortable, the S1 features a simple inviting seat curve combined with soft foam. The S1 is designed for building dynamic environments. When coated with FlexPlus, S1 will repel water, withstand weather and protect against sunlight, the chair can be used in outdoor spaces.

PRODUCT **DIMENSIONS**



S1-0

W 18.0 x D 37.0 x H 29.5 SD 24.5 x SH 16.5



S1-1

W 24.0 x **D** 37.0 x **H** 29.5 SD 24.5 x SH 16.5





ABOUT S1 ELEPHANT

Known for the unique curve of the soft foam seat, the S1 Elephant is a comfortable solution for educational, healthcare and commercial spaces. The S1 Elephant can be used exclusively in multiple configurations, or combined with similar seats such as the S1, Twist or Trinity to build unique arrangements.

PRODUCT **DIMENSIONS**



S1 ELEPHANT-0

W 18.0 x D 37.0 x H 29.5 SD 24.5 x SH 16.5



S1 ELEPHANT-1

W 24.0 x D 37.0 x H 29.5 SD 24.5 x SH 16.5







ABOUT SCOOP

Sculpted for contemporary style, molded with casual comfort. The Scoop family was designed to embrace the user while offering proper support and flexibility. Scoop is available in (2) sizes; Scoop, Scoop Lounge and comes with a variety of base options. The rotating bases allow for different levels of privacy or scenery which adds an additional layer of usability and focus for users.

PRODUCT **DIMENSIONS**



SCOOP W 21.0 x **D** 22.0 x **H** 32.0 SD 17.0 x SH 17.0

PRODUCT MATERIAL

Molded Plywood Shell & Foam Metal & Wood Base



SOLE SIXINCH"× POPULOUS"



PRODUCT MATERIAL

Upholstered Foam, Wood Frame Powder Coated Steel or Fiberglass FlexPlus CoatedBase

ABOUT **SOLE**

Inspired by footwear and its expression of personality, the Sole chair captures the individuality and identity shoes provide. The SIXINCH brand of customization and uniqueness shines through with various colorways and materials that explore different styles. It can also be "resoled" with several different zoning and color options, meaning the Sole chair can be customized to express your story.

PRODUCT **DIMENSIONS**



SOLE

W 28.0 \times **D** 26.0 \times **H** 29.0 **SD** 20.0 x **SH** 19.0

Lounge Seating



TUBULAR







ABOUT TUBULAR

The Tubular chair rethinks the role of the pillow. All about softness, the chair's large, overstuffed seat and back cushions feature layers of mixed density foam and are every bit as comfortable as they appear. The burly tube frame also adds a bit of whimsy with its smooth bends and cheerful powder coat options. The distinctive accent band adds a little dimension and the option for a pop of color.

PRODUCT **DIMENSIONS**



TUBULAR W 37.5 x D 34.0 x H 34.0 **SD** 23.5 x **SH** 19.0

PRODUCT MATERIAL

Upholstered Foam, Wood Frame Powder Coated Steel Base

AVAILABLE IN COM & GRADED-IN

TWIST

Lounge Seating





ABOUT TWIST

The Twist family is our latest addition to SIXINCH. Designed to look like a rope, Twist adds a flowing dimension to lounge, bench, and pouf seating. Much like our other FlexPlus patterns, Twist can be applied to wall panels, unique seating and more.

PRODUCT **DIMENSIONS**



TWIST W 24.0 × **D** 35.0 × **H** 35.0 **SH** 17.5









AXIS 103 CUBIK OTTOMAN 105 GNARLY OTTOMAN 107 SATTEL TRINITY 3 109 113 TRINITY 3 JR. 115 TWIST OTTOMAN 117

©SIXINCH UNITED STATES









ABOUT **AXIS**

The Axis wobbles but it won't fall down. This gumdrop design mixes fun and functionality letting you to sit, spin, lean and rock. Engineered with the perfect convex wood base and convenient integrated handle, this seat will surely wiggle its way into your heart.

PRODUCT **DIMENSIONS**




AXIS

W 37.5 x D 34.0 x H 34.0 SD 23.5 x SH 19.0

GUBIK

Ottomans





ABOUT **CUBIK OTTOMAN**

Prop up your feet on the Cubik Ottoman. When paired with others from the Cubik collection, the ottoman serves as a distinguished accent with curved edges highlighted with unique upholstery seams. The Cubik Ottoman is upholstered to a wood frame supported by wood or powder coated steel sled legs.

PRODUCT **DIMENSIONS**



CUBIK OTTOMAN

W 24.0 x **D** 24.0 x **H** 17.5 SD 24.0 x SH 17.5



Quilting Options



ABOUT GNARLY OTTOMAN

Put your feet up or take a seat on SIXINCH's Gnarly Ottoman. Wrapped with clean upholstery techniques, the ottoman's tuft top provides comfort. Paired with one of the Gnarly wing-backed chairs or alone, this rockin' ottoman screams style in any hospitality, office or common area.

PRODUCT **DIMENSIONS**



GNARLY OTTOMAN

W 22.5 x D 22.5 x H 18.5

SATTEL

Ottomans





ABOUT **SATTEL**

Create a soft colorful stack of Sattel stools that are ready to be deployed at a moment's notice, or nest the Sattels on the Sattel Bank (bench) to provide even more seating. The quiet handle, lightweight construction, and plush comfortable sit make for a unique solution that empowers users to make their space work for them. From serendipitous pop-up seating to break-out collaboration sessions.

PRODUCT **DIMENSIONS**



SATTEL

W 25.5 x **D** 16.5 x **H** 18.0



Quilting Options



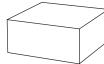




ABOUT TRINITY 3

Our best-seller, the Trinity collection is composed of four individual pieces, two chairs, one ottoman and one pouf. The Trinity offers endless configuration possibilities and can be upholstered or FlexPlus coated. Create the ultimate landscape lounge with Trinity.

PRODUCT **DIMENSIONS**



TRINITY 3 W 31.5 x D 31.5 x H 15.5



TRINITY 3 JR

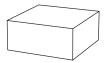
Ottomans



ABOUT TRINITY 3 JR

Trinity Junior is a kid's sized version of the Trinity modular lounge system. Trinity Junior will compliment any children's environment including schools, libraries, and playrooms. Composed of two seats, an ottoman and a pouf, Trinity Junior can be used independently or together.

PRODUCT **DIMENSIONS**



TRINITY 3 JR
W 24.0 x D 24.0 x H 12.75

PRODUCT **MATERIAL**

FlexPlus Coated Foam Wood Base & Plastic Glides



TWIST

Ottomans

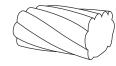




ABOUT TWIST OTTOMAN

The Twist family is our latest addition to SIXINCH. Designed to look like a rope, Twist adds a flowing dimension to lounge, bench, and pouf seating. Much like our other FlexPlus patterns, Twist can be applied to wall panels, unique seating and more.

PRODUCT **DIMENSIONS**



TWIST OTTOMAN

W 24.0 x **D** 32.0 x **H** 17.5









...

121
125
127
129
131
133
135
137
139
141
143
145
147
149
151
153
155
157
159













ABOUT ANIMALS

Think of them like pets, without the upkeep. You'd be hard-pressed to find a kids' room that wouldn't benefit from this cheerful lineup of animals. Whether you use it as an accent piece or extra seat, these animals will add whimsy to any room, indoors or out. Choose from one of our 30 FlexPlus coated colors or upholstery options, and add delight to any waiting, play or learning area.

PRODUCT DIMENSIONS



BEAR

ELEPHANT







PIG



DOG



DUCK



PIGLET



SHARK

PRODUCT MATERIAL

Wood Base & Plastic Glides

FlexPlus™



FLEXPLUS IS INDOOR / OUTDOOR READY



3D models and image galleries

Poufs

UPHOLSTERY



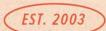
CAT / BEAR / DUCK / ELEPHANT / CAMEL / PIG / PIGLET / SHARK / FOX / DOG

FLEXPLUS



对 WWW.SIXINCHUSA.COM









ABOUT BENCH 1

It's like a Tetris game you can sit on. The Bench designed by SIXINCH is a seating collection available in six different sizes and 30 standard colors. Made of polyurethane coated foam, the poufs can be used indoors or out. Suitable for breakout spaces, hospitals or libraries.

PRODUCT **DIMENSIONS**



BENCH 1

W $20.0 \times$ **D** $20.0 \times$ **H** 20.5








BLOCK 1

Poufs





ABOUT **Block 1**

At 22 pounds and 18 inches square, Block 1 is one of the most popular SIXINCH products in the portfolio. The Block 1 is available in (30) standard FlexPlus colors, or soften it up with our standard Camira Blazer or Synergy offering. Be bold with COM or tap into the amazing Wrapz program.

PRODUCT **DIMENSIONS**



BLOCK 1 W 18.0 x **D** 18.0 x **H** 19.0

Program Ready











ABOUT BUBBLES

Dot the commercial office space with Bubbles as accent furniture or as side seating. Available in 4 heights and 4 shapes, the poufs can be intertwined to curate a unique modular seating solution; meeting the demand for flexibility in modern contract environments. A simple extra seat at a desk or a large island of stools, Bubbles are a durable solution in the ever-changing workplace.

PRODUCT **DIMENSIONS**



ONE



TWO



THREE

FLEXPLUS IS INDOOR / OUTDOOR READY



FOUR

PRODUCT MATERIAL

FlexPlus Coated or Upholstered Foam Wood Base & Plastic Glides

PRODUCT **OPTION**

Powder Coated Steel Legs

FlexPlus™ Standard Colors






1-4

Poufs

Program Ready



ABOUT DIAMOND POUF

Designed to resemble a luxurious stone, the Diamond Pouf features a unique raised dimension. The pouf is multi-functional and can be used as a bench, ottoman, or stool. Diamond Pouf is perfect for the ever-changing needs of the office environment.

PRODUCT **DIMENSIONS**



ONE

W 20.5 x **D** 20.5 x **H** 19.5




TW0

W 33.0 x **D** 33.0 x **H** 15.0







ABOUT **EGGY**

Eggy takes our Bubble concept to a new level. The egg crate textured cylinder adds dimension to any environment. Eggy is offered with glides for easy mobility and collaboration. Looking for egg crate in a cube? We also offer a block version, the H Pouf, that is fully textured.

PRODUCT **DIMENSIONS**



EGGY

W 19.0 x **D** 19.0 x **H** 12.5 **W** 19.0 x **D** 19.0 x **H** 18.5





Standard Colors



FIDGET

Poufs





PRODUCT MATERIAL

Upholstered Foam Wood Base & Plastic Glides

ABOUT **FIDGET**

Fidget, in form, resembles the once-popular toy that everyone had to have. Fidget's primary function is to be used as a support element to the Tapa. By rotating Tapa's pieces gaps can form and Fidget slides into these gaps filling them. Fidget also makes a great 3-seat pouf as a standalone unit.

PRODUCT **DIMENSIONS**



FIDGET

W 32.0 x **D** 24.0 x **H** 7.5 *Glides **W** 32.0 x **D** 24.0 x **H** 6.0 *Zipper



ABOUT **H POUF**

Take a seat on the surprisingly comfortable H Pouf. The raised dimensions on the cube provide a unique texture but the soft foam allows a relaxed sit for the user. Create a bold statement in any space with the H Pouf.

PRODUCT **DIMENSIONS**



H POUF

W 18.0 x **D** 18.0 x **H** 19.5









ABOUT HEX ARROW

The Hex Arrow takes the arrowhead shape to pouf form. Configure multiple arrows at different heights for dimensional fun. Hex Arrow is versatile and nests perfectly with the Hex Pouf. The design is intended to offer a geometrical variation to square and cylinder shapes often used.

PRODUCT **DIMENSIONS**



TWO



ONE W185 × D190 × H60

I **VVU** W 18.5 x **d** 19.0 x **h** 12.0

PRODUCT MATERIAL

FlexPlus Coated or Upholstered Foam Wood Base & Plastic Glides

FLEXPLUS IS INDOOR / OUTDOOR READY

FlexPlus™ Standard Colors





1-3

Poufs



ABOUT HEX POUF

The Hex Pouf is the sister to the Hex Arrow. Configure multiple poufs at varied heights for dimensional fun. Hex Pouf is versatile and nests perfectly with the Hex Arrow. The design is intended to offer a geometrical variation to square and cylinder shapes often used.

PRODUCT **DIMENSIONS**







TWO



THREE

PRODUCT MATERIAL

Wood Base & Plastic Glides

FLEXPLUS IS INDOOR / OUTDOOR READY

Integrating Art, Culture & Furniture







PEANUT

Poufs





ABOUT **PEANUT**

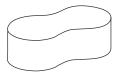
Peanut dons its name from its shape. Peanut's primary function is to be used as a support element to the Tapa. By rotating Tapa's sections gaps can form. Peanut slides into these gaps, allowing the user to create better functional seating. Peanut also makes a great 2-seat pouf as a standalone unit.

PRODUCT **DIMENSIONS**



ONE

W 32.0 × **D** 16.0 × **H** 7.5 *Glides **W** 32.0 × **D** 16.0 × **H** 6.0 *Zipper



TW0

W 32.0 x D 16.0 x H 13.5 *Glides **W** 32.0 x **D** 16.0 x **H** 12.0 *Zipper

ABOUT **PUZZLE**

Add some fun unique pieces of furniture to an engaging workroom, library, or waiting area. These versatile pieces can be arranged in a group setting or pulled apart.

PRODUCT **DIMENSIONS**







THREE





FIVE

PRODUCT MATERIAL

FlexPlus Coated or Upholstered Foam Wood Base / Plastic Glides

FLEXPLUS IS INDOOR / OUTDOOR READY

FlexPlus™ Standard Colors





visit sixinchusa.com to download the latest 3D models and image galleries

Poufs



ABOUT ROBLOCK

The SIXINCH Roblock is a modern geometric pouf with video game-like characteristics. Beveled edge cubes join together to create a seating surface that is durable and mobile. If you're a fan of Tetris, these are a must-have furniture piece. Roblock is available is 6 different sizes to fit any space.

PRODUCT **DIMENSIONS**



ROBLOCK W 18.0 × **D** 18.0 × **H** 19.5



SATTEL

Poufs



SATTEL®



PRODUCT MATERIAL

Foam Wrapped Formed Ply Frame Layered Foam Cushion

ABOUT **SATTEL**

Create a soft colorful stack of Sattel stools that are ready to be deployed at a moment's notice, or nest the Sattels on the Sattel Bank (bench) to provide even more seating. The quiet handle, lightweight construction, and plush comfortable sit make for a unique solution that empowers users to make their space work for them. From serendipitous pop-up seating to break-out collaboration sessions.


PRODUCT **DIMENSIONS**



SATTEL

 $W 25.5 \times D 16.5 \times H 18.0$

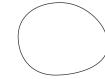




ABOUT STEEN POUF

Take a seat on this soft foam pouf, closely resembling a rock. The Steen Pouf combines adaptability and monumentibility forming a peaceful and natural feel. The stool can be used in an abundance of spaces and color palettes. Create a natural environment with other pieces from the Steen collection including the Steen Table and Steen Sofa.

PRODUCT **DIMENSIONS**



STEEN POUF

W 27.5 x **D** 19.5 x **H** 14.5

FlexPlus Coated or Upholstered Foam Wood Base & Plastic Glides

PRODUCT MATERIAL

Outdoor Ready







TAPA POUF

Poufs





Upholstered Foam Wood Base & Plastic Glides

ABOUT TAPA POUF

The award-winning Tapa designed by Mac Stopa offers configuration in every direction. These units have quickly become a staple for educational spaces. The Tapa Pouf is similar to our best-selling Bubble pouf, but designed to slide under a level of Tapa, allowing for even more dynamic looks and configurations.

PRODUCT **DIMENSIONS**



ONE

W 16.0 x **D** 16.0 x **H** 7.5 *Glides **W** 32.0 x **D** 16.0 x **H** 6.0 *Zipper



TW₀

W 16.0 x D 16.0 x H 13.5 *Glides W 16.0 x D 16.0 x H 12.0 *Zipper

ABOUT TAPA SQUARE POUF

The award-winning Tapa designed by Mac Stopa offers configuration in every direction. In order to fill gaps caused by rotating Tapa units, SIXINCH™ USA designed the Tapa Square Pouf. The shape is similar to the block but with rounded corners and is specifically sized to fit under a Tapa Square level to provide support.

PRODUCT **DIMENSIONS**



ONE



AVAILABLE IN COM & GRADED-IN



THREE

PRODUCT **MATERIAL**

Upholstered Foam Wood Base & Plastic Glides

Integrating Art, Culture & Furniture



TAPA

POUF

Poufs

SQUARE



ABOUT TRINITY 4

Our best-seller, the Trinity collection is composed of four individual pieces, two chairs, one ottoman and one pouf. The Trinity offers endless configuration possibilities and can be upholstered or FlexPlus coated. Create the ultimate landscape lounge with Trinity.

PRODUCT **DIMENSIONS**



TRINITY4 W 16.0 x **D** 16.0 x **H** 15.5











PRODUCT MATERIAL

FlexPlus Coated Foam Wood Base & Plastic Glides

ABOUT TWIST POUF

Twist is our new FlexPlus family. Designed to look like a rope, Twist adds a flowing dimension to lounge, bench, and pouf seating. Much like our other FlexPlus patterns, Twist can be applied to wall panels, unique seating and more.

PRODUCT **DIMENSIONS**



ONE

W 17.5 x D 17.5 x H 17.5



TW0

W 40.0 x **D** 17.5 x **H** 17.5




Outdoor Ready



BENCH SOFA 2 163 CLIFFY 2000 165 CLIFFY 4000 167 CLIFFY 6000 169 173 CUBIK SETTEE CUBIK SOFA 175 177 **DIAMOND SEAT 2,3** LOUIS II LOVESEAT 179 LOUIS III SOFA 181 183 RIVER MUST FLOW S1 2,3,4 185 S1 ELEPHANT 2,3,4 187 STEEN SOFA 189 TWIST SETTEE 191









Sofas



ABOUT BENCH SOFA 2

The Bench Sofa is bound to spice up any space - indoors or out. The Bench Sofa is a relative of SIXINCH's Bench Family, also designed by SIXINCH. The Bench Family sits perfectly in waiting rooms, lobbies or sports complexes.

PRODUCT **DIMENSIONS**



BENCH SOFA 2

W 74.0 × **D** 41.0 × **H** 27.5 **SD** 24.5 × **SH** 15.0



Outdoor Ready





The most recognizable and iconic furniture family we offer is the Cliffy. The design features linear edges while maintaining a soft seat. The Cliffy 2000 and 4000 are sofas of two large sizes but follow the same unique shape.

PRODUCT **DIMENSIONS**



CLIFFY 2000

W 85.5 × **D** 60.0 × **H** 28.0 **SD** 22.5 × **SH** 17.0

PRODUCT MATERIAL

FlexPlus Coated Foam Wood Base & Plastic Glides







The most recognizable and iconic furniture family we offer is the Cliffy. The design features linear edges while maintaining a soft seat. The Cliffy 2000 and 4000 are sofas of two large sizes but follow the same unique shape.

PRODUCT **DIMENSIONS**



CLIFFY 4000 W 161.0 × D 70.0 × H 29.5 SD 22.5 × SH 17.0











The most recognizable and iconic furniture family we offer is the Cliffy. The Cliffy 6000's strong curvilinear shape capitalizes on the ability to control traffic flow in large public places. Cliffy 6000 comes in three different sections and has a length of almost 20 feet. When used separately or with the rest of the family Cliffy sofas draw attention in any application.

PRODUCT **DIMENSIONS**



CLIFFY 6000

W 238.0 × **D** 102.5 × **H** 28.5 **SD** 22.5 × **SH** 17.0





CUBIK SETTEE

Sofas





ABOUT **CUBIK SETTEE**

With defined edges, a plush seat and comfortable seat-back, the Cubik Settee is made for relaxation. Create a unique settee with the endless customization options including upholstery, zoning, patterns and legs. Whatever the idea is in your head, we can bring it to life.

PRODUCT **DIMENSIONS**



CUBIK SETTEE

 $W 56.0 \times D 29.5 \times H 29.5$ **SD** $20.5 \times$ **SH** 17.5



Power Options




Quilting Options

CUBIK SOFA

Sofas





ABOUT **CUBIK SOFA**

With defined edges, a plush seat and comfortable seat-back, the Cubik Sofa is made for relaxation. Create a unique settee with the endless customization options including upholstery, zoning, patterns and legs. Whatever the idea may be in your head, we can bring it to life.

PRODUCT **DIMENSIONS**



CUBIK SOFA

W $80.0 \times$ **D** $29.5 \times$ **H** 29.5**SD** 20.5 x **SH** 17.5



Power Options



Quilting Options

SEAT

2-3

Sofas

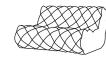




ABOUT DIAMOND SEAT

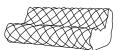
The glitz and glamour of the stone, meets a sophisticated, modern seat. The Diamond Seat features a raised dimension of diamond shapes on this surprisingly comfortable lounge chair. Made of soft foam coated in a special formula, the seat is designed for high traffic spaces including outdoors.

PRODUCT **DIMENSIONS**



TWO

W 54.0 x **D** 43.5 x **H** 27.0 **SD** 27.5 x **SH** 14.0



THREE

W 81.0 x D 43.5 x H 27.0 **SD** 27.5 x **SH** 14.0





Outdoor Ready



ABOUT **LOUIS II LOVESEAT**

The Louis II Loveseat cultivates a sophisticated look when paired with other Louis Collection pieces. Crafted in Italy and FlexPlus™ coated in North America, the Louis II Loveseat is a 100% waterproof modern settee.

PRODUCT **DIMENSIONS**



LOUIS II LOVESEAT

W 55.5 x D 30.5 x H 47.5 **SH** 20.5







ABOUT **LOUIS II SOFA**

The Louis II Sofa cultivates a sophisticated look when paired with other Louis Collection pieces. Crafted in Italy and FlexPlus™ coated in the North America, the Louis II Sofa is a 100% waterproof modern sofa.

PRODUCT **DIMENSIONS**



LOUIS II SOFA

 $\mathbf{W}~80.0\times\mathbf{D}~30.5\times\mathbf{H}~47.5$ $\mathbf{SH}~20.5$






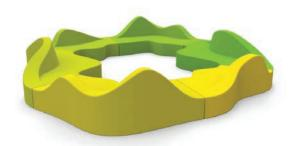
FlexPlus™

Standard Colors









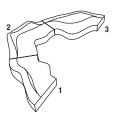
PRODUCT MATERIAL

FlexPlus Coated Foam Wood Base & Plastic Glides

ABOUT RIVER MUST FLOW

The River Must Flow by industrial designer Karim Rashid, was inspired by the course of a river. With waves and turns marked for fluidity and innovative design, the sofa's elements can be arranged back-to-back to create an endless stream of fun!

PRODUCT **DIMENSIONS**



RIVER MUST FLOW

W 81.0 x **D** 42.0 x **H** 26.0 **SD** 24.5 x **SH** 11.5

W 101.0 × **D** 60.0 × **H** 31.0 **SD** 24.5 × **SH** 11.5

W 116.0 x D 54.0 x H 25.5 **SD** 24.5 x **SH** 11.5









ABOUT **S1**

Classified as comfortable, the S1 Elephant features a simple inviting seat curve combined with soft foam. Designed by SIXINCH, the S1 Elephant is perfect for building dynamic environments. Made with a coating to repel water, withstand weather and protect against sunlight, the sofas can be used in outdoor spaces.

PRODUCT **DIMENSIONS**



TWO



THREE



FOUR

PRODUCT MATERIAL

FlexPlus Coated Foam Wood Base / Plastic Glides FLEXPLUS IS INDOOR / OUTDOOR READY







ABOUT **S1 ELEPHANT**

Classified as comfortable, the S1 features a simple inviting seat curve combined with soft foam. Designed by SIXINCH, the S1 is perfect for building dynamic environments. Made with a coating to repel water, withstand weather and protect against sunlight, the sofas can be used in outdoor spaces.

PRODUCT **DIMENSIONS**



THREE



FOUR

PRODUCT MATERIAL

FlexPlus Coated Foam Wood Base / Plastic Glides FLEXPLUS IS INDOOR / OUTDOOR READY

FlexPlus™

TWO

SD 24.5 x SH 16.5





Sofas-



ABOUT STEEN SOFA

A simple look inspired by the natural elements of the Earth. The round shape of Steen cultivates a unique lounge feel. Bring out earthy tones or draw attention with neon colors. Achieve both with FlexPlus colors and upholstery options. The Steen is a modern collection for spas, commercial spaces and outdoor patios.

PRODUCT **DIMENSIONS**




STEEN SOFA

W 59.0 x **D** 39.0 x **H** 25.0 **SD** 20.0 x **SH** 13.0



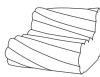




ABOUT TWIST SETTEE

Designed to look like a rope, Twist adds flowing dimension to lounge, bench and pouf seating. Much like our other FlexPlus patterns, Twist can be applied to wall panels, unique seating and more.

PRODUCT **DIMENSIONS**



TWIST SETTEE

W 48.0 x **D** 35.0 x **H** 35.0 **SH** 17.5









ARROWS 1-5
BENCH
BLOCK 2
CLIFFY 360
CLIFFY POUF
CUBIK BENCH
DIAMOND POUF 3
LETTERS
ROBLOCK

ROCK ELEMENTS 213
SATTEL BANK 215
SATTEL WAGEN 217
SPLIT 219
STEEN TABLE 221
TWIST BENCH 1,2 223
TWIST BRAID 225

ROCK ELEMENTS









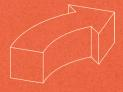
ABOUT ARROWS

Are you heading in the right direction? Arrows by SIXINCH are available in either a straight or curved arrow shape along with a complementing ottoman. Arrows add fun to any environment! Creating a collaborative space has never been easier.

PRODUCT **DIMENSIONS**



ONE



TWO



THREE



FOUR

FIVE

PRODUCT MATERIAL

FlexPlus Coated Foam Wood Base / Plastic Glides FLEXPLUS IS INDOOR / OUTDOOR READY











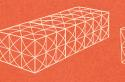
ABOUT **BENCH**

It's like a Tetris game you can sit on. The Bench designed by SIXINCH is a seating collection available in six different sizes and 30 standard colors. Made of FlexPlus coated foam, the poufs can be used indoors or out. Suitable for breakout spaces, hospitals or libraries.

PRODUCT **DIMENSIONS**











TWO

THREE

FOUR

FIVE

SIX

PRODUCT MATERIAL

FlexPlus Coated Foam Wood Base / Plastic Glides FLEXPLUS IS INDOOR / OUTDOOR READY





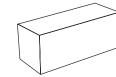




ABOUT **BLOCK 2**

Block is one of the most popular products in the SIXINCH portfolio. The Block is available in (30) standard FlexPlus colors or upholstered. Be bold with COM or tap into the amazing Wrapz program. Wrapz allow for one of our printed designs or customize with your block 2 with your own.

PRODUCT **DIMENSIONS**



BLOCK 2 W 35.5 x **D** 18.0 x **H** 19.0









Save space and be daring with the Cliffy 360. This adventurous bench provides seating on every side, helping maximize seating in public places such as airports, stadiums, arenas and malls. The soft coated foam brings comfort to play while the array of color options brings any idea to life.

PRODUCT **DIMENSIONS**



CLIFFY 360

W 63.5 x **D** 61.5 x **H** 34.5 **SH** 17.0 x **SD** 22.5 (avg)



Outdoor Ready



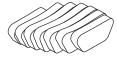




ABOUT CLIFFY POUF

Clean raised edges on a sleek design bring the Cliffy Pouf to life. This versatile element can be used as a large ottoman, or a small bench. Measuring in at 33.5 inches wide and 46 inches deep, it's up to you how this seat is presented.

PRODUCT **DIMENSIONS**



CLIFFY POUF

W 33.5 \times **D** 46.0 \times **H** 16.5



Outdoor Ready







GUBIK BENCH

Benches

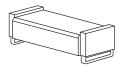




ABOUT **CUBIK BENCH**

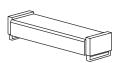
Waiting areas don't have to be uncomfortable or dull. The Cubik Bench transforms the space with the soft upholstery feel of the residential home. Defined by the square resemblance in the armrests and sled legs, the bench can be simple or unique with different upholstery zoning options available. Available in two different sizes.

PRODUCT **DIMENSIONS**



56

W 56.0 x **D** 24.0 x **H** 20.0 **SH** 17.5



80

W 80.0 x **D** 24.0 x **H** 20.0 **SH** 17.5



Power Options



Quilting Options





ABOUT DIAMOND POUF

Designed to resemble a luxurious stone, the Diamond Pouf features a unique raised dimension. The pouf is multi-functional and can be used as a table, ottoman, bench or stool. Diamond Pouf is perfect for the ever-changing needs of the office environment.

PRODUCT **DIMENSIONS**



DIAMOND POUF 3

W 48.5 x **D** 48.5 x **H** 15.0









ABOUT LETTERS

Can you spell, C-O-O-L? SIXINCH took inspiration from Switzerland-designed typeface, Helvetica (est. 1957). Mix and match these letters to spell your business, city or library's name. Or, excite your employees or students with words like "LEARN" and "DREAM."

PRODUCT **DIMENSIONS**



LETTERS

W 58.0 × **D** 55.0 × **H** 16.5 (avg)

Letters A-Z are available. Visit sixinchusa.com for more information.









ABOUT **ROBLOCK**

The SIXINCH Roblock Bench is a modern geometric pouf with video game-like characteristics. Beveled edge cubes join together to create a seating surface that is durable and mobile. If you are a fan of Tetris these are a must-have furniture piece.

PRODUCT **DIMENSIONS**







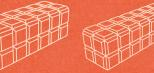
THREE



FOUR



FIVE



SIX

PRODUCT MATERIAL

Wood Base / Plastic Glides

FLEXPLUS IS INDOOR / OUTDOOR READY











ABOUT **ROCK ELEMENT**

Rock Elements are a carved out polygonal rock benches made from FlexPlus coated foam. The sharp edges mixed with the soft foam create a crisp inviting look. This multi-functional piece is designed for use in high traffic spaces like retail, education and public places. Fasten the lightweight benches in place or allow free mobility and design flexibility.

PRODUCT **DIMENSIONS**



ONE



TWO



THREE



FOUR



FIVE



SIX W 19.0 x D 18.0 x H 18.0

PRODUCT **MATERIAL**

Wood Base / Plastic Glides

FlexPlus™ Standard Colors



FLEXPLUS IS INDOOR / OUTDOOR READY



SATTEL

Benches



SATTEL® BANK



PRODUCT MATERIAL

Foam Wrapped, Upholstered Wood Frame Powder Coated Metal Legs Integrated BYRNE® Power Supply

ABOUT **SATTEL BANK**

The Sattel Bank is a static seating solution that offers storage, power and comfort. Sattel Bank serves as a stylish, powered bench that compliments individual Sattels. Storage of Sattel units is accomplished best by stacking them on the Bank - creating an aesthetically pleasing solution.

PRODUCT **DIMENSIONS**



SATTEL BANK

W 48.0 x **D** 22.5 x **H** 18.0 SH 18.0 x SD 22.5



Power Options



SATTEL

Benches





PRODUCT MATERIAL

Powder Coated Steel Frame & Handle Tri-Plastics Seat & Side Panels

ABOUT **SATTEL WAGEN**

The Sattel Wagen adds mobility to classrooms and workplaces. Easily transition from one location to another, indoors or outside. The Wagen features industrial grade casters suited for rolling over most terrain. The frame is powder coated steel. Seat and side panels are made of a tri-plastic material.

PRODUCT **DIMENSIONS**



SATTEL WAGEN

W 48.0 x **D** 22.5 x **H** 18.0 SH 18.0 x SD 22.5

SPLIT

Benches

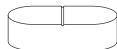




ABOUT **SPLIT**

The Split features a visual split in the seat top design. In settings where boundaries can be issues, the split can be used as a visual indicator of separation. If you attempt to cross the invisible vertical barrier you are bound to hit a forcefield. Keep to your side of the bench with Split.

PRODUCT **DIMENSIONS**



SPLIT

W 62.5 x **D** 32.0 x **H** 16.5













ABOUT **STEEN TABLE**

Part of the Steen family, this versatile piece can be utilized as a low bench, table or large ottoman. Cultivate the earthy feel of the Steen Table with upholstery options or SIXINCH's special foam coating. The durability of the FlexPlus ensures a perfect use for high-traffic, outdoor commercial spaces.

PRODUCT **DIMENSIONS**



STEEN TABLE

W $43.0 \times D$ $30.0 \times H$ 12.5









1-2

Benches







ABOUT TWIST BENCH

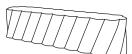
Designed to look like a rope, Twist adds flowing dimension to lounge, bench and pouf seating. Much like our other FlexPlus patterns, Twist can be applied to wall panels, unique seating and more

PRODUCT **DIMENSIONS**



ONE

W 40.0 × **D** 17.5 × **H** 17.5



TW0

W 76.5 x D 17.5 x H 17.5









TWIST BRAID

Benches

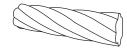




ABOUT TWIST BRAID

Designed to look like a rope, Braid adds flowing dimension as a bench seat. Pair with the rest of the Twist line to create a unique, fun-filled environment.

PRODUCT **DIMENSIONS**



BRAID

W 70.0 x **D** 17.5 x **H** 17.5











BEAST 229 ELEMENTS 233 ELEVATE ISLAND 237 243 LVL (LEVELS) TAPA 245 247 TAPA SQUARE 251 TRINITY 253 TRINITY PLUSH 257 TRINITY JR. 259











ABOUT BEAST

The Beast is an 8 piece modular lounge that brings the "wild" to any environment. Easily arranged, Beast allows for multiple configurations. Secure pieces together with ganging straps or tether to the ground. Uncage the Beast, or don't, your choice.

PRODUCT **DIMENSIONS**



BEAST

W 14.0 x **D** 55.0 x **H** 19.0 **W** 22.0 \times **D** 47.5 \times **H** 33.5 **W** 18.0 × **D** 70.0 × **H** 30.5 **W** 26.0 × **D** 67.0 × **H** 28.5 **W** 22.0 x **D** 52.0 x **H** 31.5 **W** 18.0 × **D** 47.0 × **H** 19.5 **W** 22.0 \times **D** 59.5 \times **H** 26.0 EIGHT **W** 14.0 x **D** 53.0 x **H** 18.5













••• INTEGRATING ART, CULTURE & FURNITURE



COLLABORATION BETWEEN SIXINCH & MACHINE GUN KELLY EST FEST 6





ELEMENTS

MODULAR SEATING SCIENCE -

Inspired by the Periodic Table, Elements is a modular seating and work solution designed for multiple configurations.

Elements creates a fun representation of versatility in usage.

Perfect for any indoor environment.



SIXINCH × POPULOUS

As an industry leader, Populous approaches projects from the macro scale – site selection, architecture, and urban planning – all the way down to the micro scale of materials, finishes and furnishings, providing a unified experience and an interwoven story.



Modularity







STATEMENT OF LINE -

45 Corner 90 Corner Chaise Ottoman

Ottoman Table Pull-Up Table

seating arrangement that suits any indoor environment. Form your Compound utilizing seating, tables and power integration.

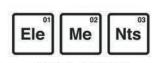




Side Table

W 18.0 x D 9.0 x H 21.75





SIXINCH' × POPULOUS



Standard Seat w/Blanket W 37.0 x D 37.0 x H 28.0 SD 24.0 x SH 15.0



W 37.0 x D 37.0 x H 28.0 SD 24.0 x SH 15.0



45 Corner W 44.0 x D 31.0 x H 15.0 SH 15.0



Chaise Corner Left/Right W 37.0 x D 51.0 x H 28.0 SD 37.0 x SH 15.0



Chaise w/Blanket W 37.0 x D 51.0 x H 28.0 SD 37.0 x SH 15.0



Chaise W 37.0 x D 51.0 x H 28.0 SD 37.0 x SH 15.0



W 13.0 x D 37.0 x H 25.0



Chaise Ottoman W 37.0 x D 51.0 x H 15.0



90 Corner W 47.0 x D 27.5 x H 15.0 SH 15.0



Ottoman Table W 37.0 x D 37.0 x H 15.0 SH 15.0



INDOOR + OUTDOOR




MODULAR COLLECTION

OLLABORATION BETWEEN SIXINCH & POPULOUS











Elevate - Single
 W 27.0 x D 29.0 x H 39.5
 SH 24.0 x SD 20.0

Elevate - Double W 54.5 x D 29.0 x H 39.5 SH 24.0 x SD 20.0

3 Elevate - Inside 45 W 38.0 x D 29.0 x H 39.5 SH 24.0 x SD 20.0

Elevate - Outside 45 W 55.25 x D 40.0 x H 39.5 SH 24.0 x SD 20.0

Selevate - Backless W 27.0 x D 29.0 x H 24.0 SH 24.0 6 Elevate - Coffee Table DIA 30.5 x H 22.0 Available in Circle & Rounded Square Top

Elevate - Cafe Table
 DIA 30.5 × H 34.0
 Available in Circle & Rounded Square Top

8 Elevate - Banquet Table W 30.0 x D 60.0 x H 34.0 Rounded Rectangle Top

ADDITIONAL ACCESSORIES –

Elevate End Arm Table W 11.0 x L 15.0

Elevate Wedge Table
 W 11.0 x L 15.0
 Swivel Option Available

Elevate Drink Rail - Single
 W 26.5 x D 10.0 x H 1.0

B Elevate Drink Rail - Double W 54.0 x D 10.0 x H 1.0 B Elevate Planter W 27.0 x D 18.5 x H 35

Elevate Upholstered Arm Rest W 6.5 x D 16.0 x H 9.5 Top & Power Options Available

0

13

WORK HOW YOU WANT, WHERE YOU WANT

Elevate transforms a workplace to enhance the experience of the future, creating new spaces and opportunities for flexible work.



© Elevate - Coffee Table
DIA 30.5 × H 17.0

Elevate - Cafe Table
 DIA 30.5 x H 29.0
 Available in Circle & Rounded Square Top

Available in Circle & Rounded Square Top

W 30.0 x D 60.0 x H 29.0 Rounded Rectangle Top B Elevate - Single W 27.0 x D 29.0 x H 33.5 SH 18.0 x SD 20.0

(3) Elevate - Double W 54.5 x D 29.0 x H 33.5 SH 18.0 x SD 20.0

Elevate - Inside 45 W 38.0 x D 29.0 x H 33.5 SH 18.0 x SD 20.0

@ Elevate - Outside 45 W 55.25 x D 40.0 x H 33.5 SH 18.0 x SD 20.0

Elevate - Backless W 27.0 x D 29.0 x H 18.0 SH 18.0

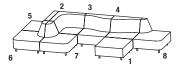




ABOUT **ISLAND**


The Island is a sculpted, sectional landscape featuring 8 unique pieces. This family of products allows users the ability to create functional, collaboration spaces in any lounge or open office space environment. Create multiple configurations designed to work with the flow of traffic or to create desired working nooks.

PRODUCT **DIMENSIONS**



ISLAND

ONE	\boldsymbol{W} 34.0 x \boldsymbol{D} 34.0 x \boldsymbol{H} 14.5
TW0	$\boldsymbol{W}~34.0\times\boldsymbol{D}~34.0\times\boldsymbol{H}~26.5$
THREE	$\boldsymbol{W}~34.0\times\boldsymbol{D}~34.0\times\boldsymbol{H}~26.5$
FOUR	$\boldsymbol{W}~34.0\times\boldsymbol{D}~34.0\times\boldsymbol{H}~26.5$
FIVE	$\boldsymbol{W}~34.0\times\boldsymbol{D}~34.0\times\boldsymbol{H}~26.5$
SIX	$\boldsymbol{W}~34.0\times\boldsymbol{D}~34.0\times\boldsymbol{H}~26.5$
SEVEN	\boldsymbol{W} 34.0 x \boldsymbol{D} 34.0 x \boldsymbol{H} 26.5
EIGHT	$\boldsymbol{W}~34.0\times\boldsymbol{D}~34.0\times\boldsymbol{H}~26.5$







PRODUCT MATERIAL

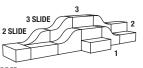
FlexPlus Coated or Upholstered Foam Wood Base & Plastic Glides

AVAILABLE IN COM & GRADED-IN



Levels (LVL) represents how tiered seating should look and function. LVLs adds more style, comfort, and flexibility than other tiered seating offerings. The "easy-to-gang" base attachments make swapping out and moving a breeze. This is tiered seating that looks different, functions better and grabs attention.

PRODUCT **DIMENSIONS**



LVL

LVL 1 $W 36.0 \times D 18.0 \times H 12.0$ LVL 2 $W 36.0 \times D 18.0 \times H 22.0$ LVL 2 SLIDE **W** 36.0 x **D** 18.0 x **H** 12.0 LVL 3 $W 36.0 \times D 18.0 \times H 32.0$ LVL 3 SLIDE **W** $36.0 \times$ **D** $18.0 \times$ **H** 22.0



Power Options





ABOUT **TAPA**

The contemporary office needs spaces with an informal lounge atmosphere where employees are able to hold spontaneous meetings in small groups or for just relaxing. This requirement is met by Tapa a system of modular poufs with organic geometric forms designed by Mac Stopa.

PRODUCT **DIMENSIONS**



ONE

W 43.0 x D 30.0 x H 25.5 avg seat depth 19.0




TW0


W 43.0 x **D** 30.0 x **H** 25.5 avg seat depth 19.0



SQUARE

Modular Lounge





ABOUT **TAPA SQUARE**

Tapa Square combines a striking look with clever functionality. A solution whose basic element is an island consisting of poufs that turn on a pivot, Tapa combines the functionality of a sofa, chair, side table, and stool into one unique modular system.

PRODUCT **DIMENSIONS**



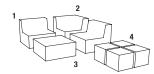
TAPA SQUARE W $36.0 \times$ **D** $36.0 \times$ **H** 25.0avg seat depth 22.0



ABOUT TRINITY

Our best-seller, the Trinity collection is composed of four individual pieces, two chairs, one ottoman and one pouf. The Trinity offers endless configuration possibilities and can be upholstered or FlexPlus coated. Create the ultimate landscape lounge with Trinity.

PRODUCT **DIMENSIONS**



TRINITY

W 31.5 x D 31.5 x H 28.5 **SH** 15.5 x **SD** 21.0

TWO W 31.5 x D 31.5 x H 28.5

SH 15.5 x **SD** 21.0 **THREE** W 31.5 x D 31.5 x H 15.5

FOUR W 16.0 x **D** 16.0 x **H** 15.5









TRIVITY PLUSH

Modular Lounge



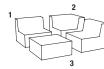


AVAILABLE IN COM & GRADED-IN

ABOUT TRINITY PLUSH

One of our best selling product families, the Trinity Plush collection is composed of three individal pieces, two chairs and one ottoman. The Trinity offers endless configuration possibilities and can be upholstered or FlexPlus coated. Create the ultimate landscape lounge with Trinity.

PRODUCT **DIMENSIONS**





TRINITY PLUSH

W 31.5 x D 31.5 x H 28.5 SH 15.5 x SD 21.0

W 31.5 x D 31.5 x H 28.5 **SH** 15.5 x **SD** 21.0

THREE W 31.5 x D 31.5 x H 15.5

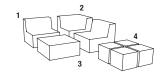




ABOUT TRINITY JR.

Trinity Junior is a kid's sized version of the Trinity modular lounge system. Trinity Junior will compliment any children's environment including schools, libraries, and playrooms. Composed of two seats, an ottoman and a pouf, Trinity Junior can be used independently or together.

PRODUCT **DIMENSIONS**



TRINITY JR.

W 24.0 x D 24.0 x H 24.5 **SH** 13.0 x **SD** 16.0

TWO W 24.0 x D 24.0 x H 24.5 **SH** 13.0 x **SD** 16.0

THREE W 24.0 × **D** 24.0 × **H** 13.0 **FOUR** W 16.0 x **D** 16.0 x **H** 13.0

PRODUCT MATERIAL

FlexPlus Coated Foam Wood Base & Plastic Glides











BARSTOOL LINK BARSTOOL LOUIS BARSTOOL SCOOP BARSTOOL TAUKO

271







ABOUT **BARSTOOL**

Barstool is a modern, contemporary stool suitable for contract use. It is ideal for the decoration of commercial spaces like bars, restaurants, offices and hospitality environments. The structure is made of steel and the seat is available in upholstery or FlexPlus coated foam.

PRODUCT **DIMENSIONS**



BARSTOOL

W 14.0 x **D** 14.0 x **H** 31.0











ABOUT LINK BARSTOOL

The Link Barstool is a vintageinspired shell design, created by Orlandini. Link's overall features and extremely competitive price point are the highlights for so many specifiers. The seamless polyurethane shell is available in (4) designer-friendly colors and (5) standard base options.

PRODUCT **DIMENSIONS**



LINK BARSTOOL

W 18.5 × **D** 19.5 × **H** 39.5 **SH** 39.5 × **SD** 18.0



Import Only





ABOUT **Louis Barstool**

Defining luxury with a modern persona is the Louis Barstool. Sit at the counter in this relaxed stool with back support. The chair is made of high-quality materials and is coated in FlexPlus. Perfect for high-traffic environments such as restaurants and bars, corporate offices and other commercial spaces.

PRODUCT **DIMENSIONS**



LOUIS BARSTOOL

W 18.0 x D 19.5 x H 39.5 x SH 29.0







SCOOP

BARSTOOL

Stools





PRODUCT MATERIAL

Upholstered Molded Wood Shell Chrome Metal Base

ABOUT **SCOOP BARSTOOL**

Sculpted for contemporary style, molded with casual comfort. The Scoop family was designed to embrace while offering proper support and flexibility. Scoop is available in a barstool version as shown. It is also available in two chair sizes: Scoop and Scoop Lounge. Upholster in a beautiful Camira wool or ask about COM.

PRODUCT **DIMENSIONS**




SCOOP BARSTOOL

W 18.5 x D 19.5 x H 39.0 **SH** 39.5 x **SD** 18.0



Import Only



ABOUT **TAUKO BARSTOOL**

Tauko is a hardworking barstool designed by Mac Stopa. Inspired by many designs from the 1950s and 1960s, this seat brings a mid-century modern twist to the room. Curated from high-quality wood and an upholstered or smooth shell base; it comes in an array of colors to ensure a fit for any design palette.

PRODUCT **DIMENSIONS**



TAUKO COUNTER

W 22.5 x D 22.5 x H 40.0 x SH 26.0 Wire Base

W 18.0 × **D** 22.5 × **H** 40.0 × **SH** 26.0 Wood Base

TAUKO BAR

W 22.5 x D 22.5 x H 44.0 x SH 30.0

W 18.0 x **D** 22.5 x **H** 40.0 x **SH** 30.0 Wood Base



Import Only

ALMG TABLE 275 BUBBLE TOPPER 277 BOZ 279 ELEMENTS 281 ELEVATE 283 JUKE 285 LILY 287 LVL TOPPER 289 MIMMO COLLECTION 291 PLAIN COLLECTION 293 TAUKO COLLECTION 295 TWIGGY 297

TAUKO COLLECTION









ABOUT **ALMG TABLE**

Bring an element of origami into your space with the ALMG Table, made from powder coated steel. The ALMG Table and chair will bring a bold, elegant solution to any commercial office or outdoor space. With a weight of 44 pounds, the ALMG Table means business. The perfectly bent steel table comes in eight colors.

PRODUCT **DIMENSIONS**



ALMG TABLE W 32.0 × **D** 32.0 × **H** 14.0

PRODUCT MATERIAL

Powder Coated Steel

BOZ **Tables**

ABOUT **BOZ**

Meet Boz. A modern table whose square shape resembles the great flat-top hair of Brian Bozworth (Feel free to look up his gorgeous mane in a google image search). Boz is part of our new pull-up table collection that includes two other stylish designs. Our pull-up tables are available in 5 different solid surface top colors and 8 powder coat base colors.

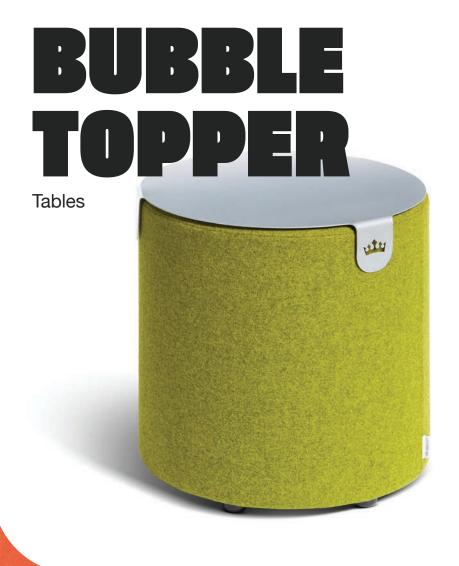
PRODUCT **DIMENSIONS**



BOZ **W** 12.0 x **D** 18.0 x **H** 25.5 Top: **W** 12.0 x **D** 18.0

PRODUCT MATERIAL

Powder Coated Steel Solid Surface Acrylic





ABOUT BUBBLE TOPPER

Transform your Bubble from stool to side table with the Bubble Topper. This specialy crafted metal piece nests perfectly over top of the Bubble 1, secured by functional tabs that can feature a cutout of your logo. We also offer 8 standard powder coat finishes to further customize the topper. The topper is a heavy, durable steel built to last in any environment.

PRODUCT **DIMENSIONS**



BUBBLE TOPPER

DIA 18.0

Powder Coat Standard Colors





Tables



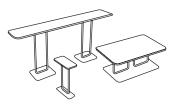
PRODUCT MATERIAL

Powder Coated Steel Solid Surface Acrylic

ABOUT ELEMENTS

Taking inspiration from chemistry, the Elements line is a much larger scale version of the way individual elements come together to create elemental compounds. From a distance, they may appear to be one mass, but at a molecular level the individual elements are separated by invisible bonds. These smaller parts can then be rearranged to create something entirely new.

PRODUCT **DIMENSIONS**



ELEMENTS

SIDE TABLE **W** 24.0 x **D** 18.0 x **H** 19.5

PULL-UP TABLE

W 18.0 x **D** 9.0 x **H** 21.75

COFFEE TABLE **W** 41.5 x **D** 29.5 x **H** 15.5

SOFA (TALL) TABLE W 72.0 x D 12.0 x H 30.0





ABOUT **ELEVATE**

Take your productivity to new heights! Excellent design propels an environment forward, infusing it with new energy, functional innovation and forward-thinking creativity. Before Elevate, designers were often forced to choose between a dining ensemble and an outdoor lounge grouping. Most dining furniture is not comfortable enough for extended solitary or group work, and lounge furniture is typically too low to support a working posture or collaboration with digital or analog tools and materials.

PRODUCT **DIMENSIONS**





Circle, Rounded Square and Rounded Rectangle Top

WORK

COFFEE TABLE DIA 30.5 x H 22.0 CAFE TABLE DIA 30.5 x H 22.0 BANQUET TABLE W 30.0 x D 60.0 x H 34.0

LOUNGE

COFFEE TABLE DIA 30.5 x H 17.0 CAFE TABLE DIA 30.5 x H 29.0 BANQUET TABLE W 30.0 x D 60.0 x H 29.0



JUKE

Tables



ABOUT **JUKE**

Juke is a highly-durable outdoor table that uses a unique MDF powder coating allowing it to stay lightweight and cost-effective. The Juke base has a versatile matte grey finish with a weather-resistant coating. For outdoor spaces, we pair Juke with our Nuke molded chair to create a visual that is highly functional.

PRODUCT **DIMENSIONS**



JUKE

DIA 30.5 x H 29.5 Top: **H** 1.0



Import Only



Outdoor Ready

PRODUCT MATERIAL


Powder Coated MDF Top & Steel Base

Powder Coat Top Colors



Tables





ABOUT **LILY**

Meet Lily. A modern table whose round shape resembles a lily pad. Lily is part of our new pull-up table collection that includes two other stylish designs. Our pull-up tables are available in 5 different solid surface top colors and 8 powder coat base colors.

PRODUCT **DIMENSIONS**



LILY

W 16.0 x **D** 16.0 x **H** 25.5 Top: **Dia** 16.0







ABOUT LVL TOPPER

Add functionality to LVL units with the LVL Topper. This specially crafted metal piece nests perfectly over top of any LVL unit and transforms seating surfaces into tabletop surfaces. Choose from 8 standard powder coat colors, or custom engrave with your brand logo and really make a statement!

PRODUCT **DIMENSIONS**



LVL TOPPER W 15.0 x D 18.5 x H 3.5

PRODUCT MATERIAL

Powder Coated Steel







Top Colors

ABOUT MIMMO

The highly configurable Mimmo Collection offers an array of tops, bases and sizes. A clean aesthetic combined with sturdy materials form the optimal table solution. Pair Mimmo with any of our seating options to create an outstanding usable space. Our table surfaces are a durable thermoformed vinyl.

PRODUCT **DIMENSIONS**





Square, Circle and Rounded Square Top

MIMMO

PEDESTAL BASE - STI

ROUND TOP

DIA 20.0 x H 17.5/22.0/31.5 DIA 24.0 x H 17.5/22.0/31.5 **DIA** 28.0 x **H** 17.5/22.0/31.5

SQUARE/ROUNDED SQUARE TOP

W 20.0 x **D** 20.0 x **H** 17.5/22.0/31.5 **W** 24.0 x **D** 24.0 x **H** 17.5/22.0/31.5

4 LEG WOOD BASE - STI

ROUND TOP

DIA 20.0 x H 17.5/22.0 DIA 24.0 x H 17.5/22.0

SQUARE/ROUNDED SQUARE TOP **W** 20.0 x **D** 20.0 x **H** 17.5/22.0

W 24.0 x **D** 24.0 x **H** 17.5/22.0



Import Only

4 STAR BASE - STI

ROUND TOP

DIA 20.0 x H 17.5/22.0/31.5 DIA 24.0 x H 17.5/22.0/31.5 DIA 28.0 x H 17.5/22.0/31.5

SQUARE/ROUNDED SQUARE TOP

W 20.0 x D 20.0 x H 17.5/22.0/31.5 **W** 24.0 x **D** 24.0 x **H** 17.5/22.0/31.5

4 STAR BASE - NOWY

ROUND TOP

DIA 28.0 x H 29.0/44.0 DIA 32.0 x H 29.0/44.0 DIA 36.0 x H 29.0/44.0

DIA 40.0 x H 32.0

SQUARE/ROUNDED SQUARE TOP **W** 28.0 x **D** 28.0 x **H** 29.0/44.0 **W** $32.0 \times D$ $32.0 \times H$ 29.0/44.0**W** $36.0 \times$ **D** $36.0 \times$ **H** 29.0/44.0

W 40.0 x D 40.0 x H 32.0



Tables





Top Colors

ABOUT **PLAIN**

The Plain Collection tables are crafted with the work environment in mind. The metal footrest contrasting the wood top and legs is the perfect feature for bar height tables. The tops feature a thin profile and a metal support structure. 3 different finishes are available for the wood legs. Table surfaces are thermoformed vinyl over MDF.

PRODUCT **DIMENSIONS**



PLAIN

COFFEE

W 31.5 x **D** 31.5 x **H** 14.0 W 47.5 x D 31.5 x H 14.0

W 31.5 x **D** 31.5 x **H** 29.5 **W** 47.5 x **D** 31.5 x **H** 29.5 **W** 63.0 x **D** 31.5 x **H** 29.5 W 71.0 x D 31.5 x H 29.5

W 31.0 x **D** 31.5 x **H** 41.5 W 71.0 x D 31.5 x H 41.5



Import Only



ABOUT **TAUKO**

The Tauko Table's unique geometry allows for multiple tessellations. The users determine the best table configuration and adjust to the functionality, size and type of space. Triangular, hexagonal, linear, u-shape or auditorium configurations based on connecting several identical modular tables make Tauko one of the most versatile and flexible tables in today's contract market.

PRODUCT **DIMENSIONS**



TAUKO

MODULAR

W 27.0 x D 22.5 x H 28.5

SIDE TABLE

W 31.5 x D 31.5 x H 28.5

COFFEE TABLE

W 31.5 x D 31.5 x H 20.0

CONFERENCE TABLE W 47.25 × **D** 47.25 × **H** 28.5



Import Only

TWIGGY

Tables





ABOUT TWIGGY

Meet Twiggy. A modern shaped table whose legs resemble twigs on a tree. Twiggy is part of our new pull-up table collection that includes two other stylish designs. Our pull-up tables are available in 5 different solid surface top colors and 8 powder coat base colors.

PRODUCT **DIMENSIONS**



TWIGGY

W 17.0 x **D** 16.0 x **H** 25.5 Top: **Dia** 16.0








WRAPZ BUBBLE 302 WRAPZ BLOCK 1 306 WRAPZ BLOCK 2 308 WRAPZ CAT & DOG 310 WRAPZ GNARLY 312 WRAPZ CUSHION 314











Choose a standard design or use your own artwork to create a custom bubble.













Orange









Water

Clouds

Sunrays

Foliage







Brown Cow

Concrete

Straw Bale







IT'S SIMPLE. WE APPLY YOUR BRAND VISUALS TO CONTRACT GRADE FURNITURE.

TELL YOUR STORY ACROSS ALL TOUCH POINTS.

DESIGNS

Choose a standard design or use your own artwork to create a custom block.











Burnt Wood

Wood Block

Black Marble

White Marble









Carved

Under the Sea

Monitor

Organ









Question

Brick

8-Bit

Cube



TO GO 1

READY

READY TO GO DESIGNS

MRAPZ BLOCK 2

Choose a standard design or use your own artwork to create a custom block.







Amilli

Straw Seat





Black Marble 2

White Marble 2





Wood Block 2

Under the Sea 2



URAPZ CAT & DOG

+++





Choose a standard design of Bobcat or Dalmation, or use your own artwork to create a custom cat or dog.














Choose a standard design or use your own artwork to create a custom cushion.








Crayon



BOTHY
CIO
ECHO
ELEMENTS
FOREST
STAXX
TC

FOREST







ABOUT BOTHY

Inspired by small shelters found in remote areas of Ireland, the Bothy (pronounced bäTHe) is a great addition to the SIXINCH line of space definition. In the world of open concept, Bothy takes the hybrid office concept to the next level. This easy-to-install, highly versatile space defining piece offers the perfect haven for people wanting to work freely without distraction - key in any work environment.

PRODUCT **DIMENSIONS**



BOTHY W 105.0 x **D** 51.0 x **H** 104.0

PRODUCT MATERIAL

Powder Coated Aluminum Frame, HPL Plywood Acoustic PET Felt

CIO Acoustic / Screens





ABOUT **CIO**

The C.I.O acoustic panel brings an element of privacy to the open office space while maintaining the essence of a collaborative environment. The unique design keeps the concept of the open office, with the unique spaces in the panel all while reducing noise. Customize the room divider to your liking with our 7 standard felt colors.

PRODUCT **DIMENSIONS**



CIO **W** 42.0 x **D** 11.0 x **H** 68.0





ABOUT **ECHO**

Add function and style to any interior walls. The Echo panels are made with recycled polyester fiber. The polyester is term-pressed into a specific mold that provides the unique shape. These panels are double-sided and offer multiple color options. Echo panels can be recycled at the end of the use.

PRODUCT **DIMENSIONS**



ECHO

W 24.0 × **D** 1.0 × **H** 24.0



ELEMENTS

Acoustic / Screens





ABOUT ELEMENTS

Taking inspiration from chemistry, the Elements line is a much larger scale version of the way individual elements come together to create elemental compounds. From a distance, they may appear to be one mass, but at a molecular level the individual elements are separated by invisible bonds. These smaller parts can then be rearranged to create something entirely new.

PRODUCT **DIMENSIONS**



ELEMENTS SCREEN

W 37.0 x H 42.5



Quilting Options





ABOUT FOREST

Forest sound-absorbing floor panels are inspired by the natural shape of trees. When put together, these panels take on the shape of a forest. To connect even more with nature, the panels can be specified in the typical colors of spring, summer and autumn.

PRODUCT **DIMENSIONS**



FOREST TALL

W 33.5 x **D** 11.5 x **H** 65.0



FOREST SHORT

W 33.5 x **D** 11.5 x **H** 49.5



Import Only












STAKK

Acoustic / Screens





ABOUT STAXX

The Staxx acoustic divider brings some peace and quiet to the workplace or public places. Allow colleagues to communicate freely with this noise reducing privacy screen, a unique replacement of the old cubicle. Made from ½" thick felt panels, offered in 7 standard colors, Staxx absorbs sound by more than more than 0.8 in the range of 125~4000 hz.

PRODUCT **DIMENSIONS**



STAXX

W 42.0 x **D** 12.0 x **H** 56.0




STAXX SHORT

W 42.0 x **D** 12.0 x **H** 15.5



TC Acoustic / Screens





ABOUT **TC**

The ability to create unique work spaces while maintaining harmony in the workplace was the drive behind the SIXINCH screen initiative. These acoustical screens feature unique looks like Staxx, C.I.O., and TC, and allow colleagues the ability to openly communicate while maintaining privacy.

PRODUCT **DIMENSIONS**



W 42.0 x **D** 11.5 x **H** 68.0











GANGING,TETHERING, WEIGHTS CUSH'N

ELEVATE PLANTER

SPROUT HANGER

336

338

334

340

(COLLABORATE)

©SIXINCH UNITED STATES



GANGING, **TETHERING & WEIGHTS**

Accessories







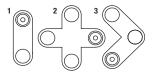
PRODUCT MATERIAL

Steel

ABOUT **GANGING**, **TETHERING & WEIGHTS**

Keep your investment secure and in place with different accessories by SIXINCH. Ganging brackets allow individual sections of furniture to stay together for a clean look. While Tethering cables combined with SIXINCH Weights allow you to secure the pieces in place.

PRODUCT **DIMENSIONS**



GANGING

W 2.5 x D 6.25 x H 1.0 W 9.0 x D 9.0 x H 1.0 **THREE W** 5.75 × **D** 5.75 × **H** 1.0

WEIGHT

10lb, 20lb or 30lbs(max) per unit

TETHERING

12" Braided Wire Kit

Image and Model Resources

3D models and image galleries

CUSHIN

SEAT PAD

Accessories





PRODUCT **MATERIAL**

FlexPlus Coated or Upholstered Foam

ABOUT CUSH'N

Cush'n is a seamless pillow, designed to be functional in open-air amphitheaters like libraries, lecture halls, educational centers and meeting rooms in the office. The seat pad can be completely customized with the option of upholstery or FlexPlus coated. The specially FlexPlus coated cushions can be used in outdoor settings as well due to the UV resistance and waterproof characteristics of the material.

PRODUCT **DIMENSIONS**



CUSH'N

W 16.0 x **D** 14.0 x **H** 3.0





PRODUCT MATERIAL

Upholstered Wood Frame Wood Base & Plastic Insert & Glides

ABOUT **ELEVATE**


Take your productivity to new heights! Excellent design propels an environment forward, infusing it with new energy, functional innovation and forward-thinking creativity. Before Elevate, designers were often forced to choose between a dining ensemble and an outdoor lounge grouping. Most dining furniture is not comfortable enough for extended solitary or group work, and lounge furniture is typically too low to support a working posture or collaboration with digital or analog tools and materials.

PRODUCT **DIMENSIONS**



PLANTER

W 27.0 x **D** 18.5 x **H** 35.0





ABOUT **SPROUT**

Designed by Stefano Bettio, the Sprout coat hanger is designed to add functionality and flair to any space. The Sprout hanger features a unique hanger tree and umbrella holder. The Sprout coat/umbrella stand is sturdy, elegant and focused on design.

PRODUCT **DIMENSIONS**



SPROUT W 16.5 × **H** 69.0





STANDARD FLEXPLUS COLORS

Primary Vibrant Yellow Green Light Green Red Saffron Ultramarine Anthracite Black Pink White Earthtones Light Blue Smoke Dark Grey Ocean Midnight Camel Grape Robins Egg Ruby Turquoise Metallics Shadow Gold Olive Silver Copper

STANDARD PRODUCT FINISHES

Powder Coat Honey (RAL1034) White (RAL9016) Black (RAL9004) Seafoam (RAL6019) Copper (RAL8029) Pigeon Blue (RAL5014) Signal Grey (RAL7004) Molded PE MDF Powder Coat White White Wood Beech (Clear Finish) Ash (Oak Stain) Beech (Walnut Stain) Ash (Walnut Stain) Ash (Bleached Stain) Beech (Oak Stain) HPL White PET Felt White Noise Moss Cast Iron Smoke Sonic

Latte



Add a unique element to our upholstered furniture with one of our (4) standard quilting patterns. Choose from color matching or contrast threads. Looking for something a little more extreme? We also feature (6) additional non-standard patterns. Our quilting patterns give you the opportunity to take ordinary and turn it upside down.



Add a unique element to our upholstered furniture with one of our (5) standard thread color options. Thread match or contrast to meet your projects specifications.





+++

SIXINCH is proud to partner with the top textile companies in the industry, providing an extensive offering of fabrics. Textiles can be specified using our standard ordering process, eliminating the need for additional expense and efforts required by COMs.









ANZEN.	camira	Carnegie
Stinson	enviroleather by LOIG	Gabriel'
CONTRACT	green hides	maharam
MAYER FABRICS	MOMENTUM	MillerKnoll
PALLAS	Uf Ultrafabrics.	unika vaev



MATERIALS + CARE



FLEXPLUS™ COATING

UV Color Stability*

SIXINCH UV pigments are color stable. Passing the 4 year climate test with the color red. Results: less glossy, no visible change in color.

Atlas SUNTEST CPS+: Wavelength range 55 - 765 W/m, 10 cycles, 20 hour radiation test. Results: no change

QUV Accelerated Weathering Tester: 4 days, UV radiation, humidity – classification 0. Results: no change

Following products have been tested on FlexPlus: Hand cream, Sunscreen Lotion – SPF 20, Lipstick – red 461, Foundation Creme – 108 honey beige, Olive oil. These products left no visible stains nor change in appearance.

Weather & Water Resistance*

FlexPlus coating is weather and water resistant

Cold test: Thermotron SE-300-2-2, temperature at -40° C, for a duration of 24 hours.

Results: no change in flexibility or description.

Damp Heat cycle test: 80hr. 10 cycles, -40°C to +85°C \ with humidity 50% RH

Dry Heat Test: BINDER incubator world test: +80°C, for a duration of 24 hours.
Results: no change.

Maintenance & Cleaning

Storage advice: In order to keep your SIXINCH furniture in peak condition, keep furniture inside and dry during extreme weather conditions.

Normal cleaning: use warm water with a mild detergent and a cotton cloth.

Stains: use FlexPlus Stain Remover to remove or reduce staining.

Remark: to avoid staining, immediately remove coffee, champagne, mayonnaise, red wine and other common stain agents.

Ecology

In some cases, SIXINCH products can be repaired and re-coated, which can extend the length of usage.

The foam itself is 100% recyclable.

SIXINCH is committed to recycling waste and uses the latest manufacturing technologies.

Packaging is done to the highest standards using recycled and recyclable materials.

*Based on European test results

Safety*

FlexPlus™ coating complies to the DIN EN71-3 standards for children's toys

Durability*

Aging: BINDER incubator world test – coating description & flexibility

Adhesion: Cross-cut tester ZCC 2080 – DIN / ISO 2409 n° T1079358

Film Hardness Test: ISO 15184 Pencil Test – pass from 6B until 3B

Scratch Test: hardness tester N° 5810 – pass from 1.00 N to 4.00 N (100 to 400 g)

Foam

SIXINCH uses only the highest quality of polyurethane foam from the best suppliers in this field.

All foams are produced in North America. Foam: 27065 (CAL117 Flame Retardant) Density rating: 2.70 lb/ft3

ILD rating: 65

STAIN + REPAIR

CLOROX

Cleaning

We recommend Clorox Clean Up Cleaner + Bleach. For best results apply immediately.



Touch-Up

Touch-Up kits are available for all coated products. Each kit is assembled to match your specific need.



Creased Foam Repair

We recommend using a heat gun to help pop out creased corners.







Belgium Headquarters

Nassaustraat 36 2000 Antwerpen Tel: +32 (3) 609 57 02 info@sixinch.eu www.sixinch.eu

Argentina

Ruta 205 Buenos Aires, Moscow Region, 143345 Tel: +54 9 2227 494750 ambrosettiluc@gmail.com www.sixinch.com.ar

China

USA Showroom

222 W. Merchandise Mart Plaza

THE

Flat C1, 10/F, Mai Kei Industrial Building, 5 San Hop Lane, Tuen Mun, Hong Kong Tel: +852 6639 8998 info@sixinch.hk www.sixinch.hk

United States

901 East Madison Street Goshen, IN 46528 Tel: +855 577 2417 support@sixinch.us www.sixinchusa.com

India

No. 4 Deramod, Fatehpurberi Chattarpur 110074 New Delhi Tel: +91 9811021669 Tel: +91 9810193527 info@sixinchindia.in www.sixinchindia.in

Africa

17/19 Orisigun StreetKetu Lagos, Nigeria Tel: +234 811 8665 106 inquiries@sixinchafrica.com www.sixinchafrica.com

Slovenia

Koseze 32c 6250 Ilirska Bistrica Slovenia Tel: +386 70 49 58 81 info@sixinch.si denis@sixinch.si

Russia

Vokzalnaya St. 8, Selyatino, Moscow Region, 143345 Tel: +7 (495) 004-40-06 info@sixinch.ru www.sixinch.ru

Japan

2-35-10-1F Hongo Bunkyo-ku, Tokyo 113-0033 Tel: +81 (0) 3 6801 6670 Fax: +81 (0) 3 6801 6674 info@sixinch.jp www.sixinch.jp

Middle East

Office 601, 6th Floor, Onyx Tower 1, The greens Sheikh Zayed Road, P.O.Box 33591, Dubai, United Arab Emirates. Tel: +971 4 286 5855 Tel: +971 4 286 5856 info@sixinchme.com www.sixinchme.com

EST. 2003



Our furniture makes a bold statement that draws us all together.





Follow us on social media @sixinchusa



A global brand founded in Belgium